Testimony

Before the U.S. House of Representatives Committee on Financial Services
Monetary Policy and Trade Subcommittee
Hearing on "Monetary Policy v. Fiscal Policy: Risks to Price Stability and the Economy"

George Selgin Director, Center for Monetary and Financial Alternatives, Cato Institute

July 20, 2017

I. Introduction

Chairman Hensarling, Ranking Member Maxine Waters, and distinguished members of the Committee on Financial Services Monetary Policy and Trade Subcommittee, my name is George Selgin, and I am the Director of the Cato Institute's Center for Monetary and Financial Alternatives. I am also an adjunct professor of economics at George Mason University, and Professor Emeritus of Economics at the University of Georgia. I am grateful to all of you for having granted me this opportunity to testify before you on the subject of "Monetary Policy v. Fiscal Policy: Risks to Price Stability and the Economy."

Rather than attempt to address each of the many facets of this broad subject, I will devote my remarks to one that seems to me especially important. I refer to the risks to price stability, to the efficient employment of the public's scarce savings, and ultimately to economic growth, posed by the Fed's decision, made during the 2008 financial crisis, to switch from its traditional operating system to a radically new one, involving the payment of interest on banks' excess reserves at above-market rates.

Although it has attracted less attention, and generated less controversy, than some of the Fed's other crisis-related innovations, the Fed's decision to pay interest on excess reserves (henceforth IOER, to use the Fed's own preferred acronym) has had more profound and enduring consequences than those of most of its other crisis-inspired undertakings. And despite Fed officials' intentions, those consequences have been almost entirely harmful. While those officials claimed, and presumably believed, that IOER would assist them in maintaining the flow of private credit in the face of extremely low and falling interest rates, the new policy's actual effects have been very much at odds with those intentions.

Among other things, the Fed's resort to IOER, and its particular settings of the IOER rate,

• intensified an already severe economic downturn by serving as the means by which the Fed maintained an excessively tight monetary policy;

- led to a sustained collapse in the interbank market for federal funds, thereby destroying the Fed's traditional means of monetary control;
- dramatically reduced the effectiveness of open-market operations, so that even
 massive Fed asset purchases might not supply the stimulus to investment and
 spending that much smaller purchases would once have achieved; and
- undermined productivity by substantially increasing the Fed's role in allocating scarce credit.

Today, the Fed's practice of encouraging banks to hold excess reserves, besides continuing to have many of the harmful consequences it has had in the past, also threatens to prevent Fed officials from honoring their promise to shrink the Fed's balance sheet and to otherwise "normalize" monetary policy.

The rest of my testimony will explain in detail how the Fed's IOER experiment—which should henceforth be understood to mean, not just paying interest on excess reserves, but doing so at above-market rates—came about, what its intended and actual consequences have been, and why Congress should bring it to an end as rapidly as can be done without causing further economic damage.

II. Origins of IOER

Economists have long understood that, to the extent that they bear no interest, bank reserves, including both banks' holdings of vault cash and their Federal Reserve deposit balances, serve as a tax on bank deposits, and therefore on bank depositors. Although the Fed earns interest on the assets backing such reserves, until October 2008 it didn't share that interest with commercial banks. Instead, thanks to its monopoly privileges and close relation to the government, it remitted all its interest earnings, net of its operating expenses, to the U.S. Treasury.

Though it was only in the midst of the recent financial crisis that the Fed first began paying interest on bank reserves, the possibility of its doing so has long been a subject of discussion and debate. Indeed, the idea was initially broached during the discussions that led to the passage of the original Federal Reserve Act in 1913. That original suggestion was ultimately rejected, in large part because of opposition from Wall Street banks, which saw it as a threat to their lucrative correspondent business.¹

So matters stood for more than half a century, thanks to the generally low inflation and interest-rate environment that prevailed during most of that time, and, after 1933, to the fact that Regulation Q and other provisions of the 1933 Banking Act relieved commercial banks themselves of pressure to pay competitive rates of interest on their own deposit balances.

¹ On Wall Street banks' role in the drafting of the Federal Reserve Act, see Selgin (2015).

Starting in the mid 1960s, however, a combination of rising inflation rates, declining Fed membership, the rise of Money Market Mutual Funds, and increasingly intense global banking competition, revived Fed officials' desire to be able to pay interest on bank reserves, as an alternative to dispensing with mandatory reserve requirements, which they regarded as an aid to monetary control (see Weiner 1985; Higgins 1977; and Eubanks 2002). Over the course of the next several decades Fed officials tried several times to gain Congress's permission to pay interest on reserves. Until 2006 these attempts were successfully opposed by the U.S. Treasury, which feared having its seigniorage earnings substantially reduced. But in that year the Fed finally managed to have the authority it had long sought included among the provisions of the Financial Services Regulatory Relief Act.

The Fed's ultimate success was made possible in large part by reduced Treasury opposition, itself due to a considerable decline, during the 1990s, in the burden posed by mandatory reserve requirements, and the corresponding decline in the Treasury's seigniorage revenues. Although actual requirements were reduced somewhat, their reduced burden was mainly due to banks' successful employment of "sweep accounts" to avoid them. By substantially reducing the effective reserve tax base, these developments also reduced the cost to the Treasury of allowing the Fed to pay interest on reserves.

By the same token, however, the reduced burden of reserve requirements also limited the "regulatory relief" banks would gain from interest payments on reserves. Perhaps in recognition of this, Fed officials, in making their successful bid for the right to pay interest on bank reserves, offered new grounds for doing so that had nothing to do with reducing the reserve tax. In particular, then Fed Governor Donald Kohn (2005) argued that, besides making it unnecessary for banks to resort to sweep accounts and other "reserve avoidance measures," interest on reserves, and on excess reserves especially, would assist the Fed in conducting monetary policy "by establishing a sufficient and predictable demand for balances at the Reserve Banks exist so that the System knows the volume of reserves to supply (or remove) through open market operations to achieve the FOMC's target federal funds rate."

Importantly, in view of later developments, Kohn's statement implied that IOER was meant to support, rather than supplant, the Fed's traditional methods of monetary control, including its reliance upon open-market operations as its chief tool for reaching its monetary targets.

² As Goodfriend and Hargraves (1983, pp. 16-17) report, in 1978, the Fed went so far as to declare that, because statute law didn't expressly prohibit it from doing so, it planned to start paying interest on reserves without Congress's permission. That gambit quickly came to grief when Representative Henry Reuss and Senator William Proxmire, the chairmen of the House and Senate Banking Committees, respectively, called it "a blatant usurpation of Congressional powers [that] would raise profound questions about the continued independence of the Fed."

Finally, Kohn said that the IOER rate

would act as a *minimum* for overnight interest rates, because banks would not generally lend to other banks at a lower rate than they could earn by keeping their excess funds at a Reserve Bank. Although the Board sees no need to pay interest on excess reserves in the near future, and any movement in this direction would need further study, the ability to do so would be a potentially useful addition to the monetary toolkit of the Federal Reserve (emphasis added).

These remarks suggest that the Fed was contemplating a "corridor system" of the sort that many central banks were then employing. In such a system, the IOER rate serves as a lower bound for the central bank's policy rate, while the central bank's emergency lending rate serves as an upper bound. Although the policy rate can vary within these limits, it generally stays close to a target set, in most instances, half-way between them. Most importantly, it is kept there by means of the central bank's additions to or subtractions from the quantity of bank reserves. Except on those infrequent occasions when one of the limits becomes binding, changes to the supply of reserves continue to be the chief means by which the central bank conducts monetary policy (Kahn 2010, pp.13-15).

Had the Fed actually employed IOER to establish a corridor system, its doing so wouldn't have constituted a radical change. But as we shall see, when the Fed actually put its new tool to work, a corridor system was no longer what it had in mind.

III. IOER and the 2008 Emergency Economic Stabilization Act

III. a. Fear of Falling

The 2006 Act would have allowed the Fed to begin paying interest on depository institutions' reserve balances commencing October 1, 2011. However, the worsening financial crisis of 2008 led to the passage of the Emergency Economic Stabilization Act, which advanced the effective date of the 2006 measure to October 1, 2008.

Fed officials sought and received Congress's authorization to begin paying interest on reserves three years ahead of the originally planned date for a reason completely unrelated to those that Kohn and others had offered in defense of the original measure. As Ben Bernanke explains in his memoir,

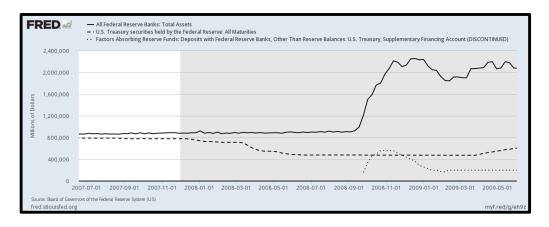
We had initially asked to pay interest on reserves for technical reasons. But in 2008, we needed the authority to solve an increasingly serious problem: the risk that our emergency lending, which had the side effect of increasing bank reserves, would lead short-term interest rates to fall below our federal funds target and thereby cause us to lose control of monetary policy. When banks have lots of reserves, they have less need to borrow from each other, which pushes down the interest rate on that borrowing — the federal funds rate.

Until this point we had been selling Treasury securities we owned to offset the effect of our [emergency] lending on reserves (the process called sterilization). But as our lending increased, that stopgap response would at some point no longer be possible because we would run out of Treasuries to sell. At that point, without legislative action, we would be forced to either limit the size of our interventions...or lose the ability to control the federal funds rate, the main instrument of monetary policy. [By] setting the interest rate we paid on reserves high enough, we could prevent the federal funds rate from falling too low, no matter how much [emergency] lending we did (Bernanke 2015, pp. 325-6; emphasis added).

The same understanding of the Fed's intention in implementing IOER three years ahead of the original, 2006 schedule was conveyed in the Board of Governors' October 6, 2008 press release announcing the Fed's new tool:

The payment of interest on excess reserves will permit the Federal Reserve to expand its balance sheet as necessary to provide the liquidity necessary to support financial stability while implementing the monetary policy that is appropriate in light of the System's macroeconomic objectives of maximum employment and price stability.³

The chart below may further clarify the Fed's reasoning. The solid line in it shows the Fed's total assets, while the dashed line shows its Treasury holdings, before and since Lehman's failure. That failure was followed by a dramatic increase in the Fed's emergency lending. But because the Fed's Treasury holdings had already fallen by then to what Fed officials considered a minimal level, they had to find other ways to prevent growth in its balance sheet from undermining its ability to keep new reserves from flooding into the fed funds market. While the Treasury, at the Fed's behest, did its part by diverting funds to a "Supplementary Finance Account" created for the purpose of reducing banks' share of total Fed balances (dotted line), for the most part the Fed was counting on IOER to encourage banks to accumulate excess reserves instead of lending them.

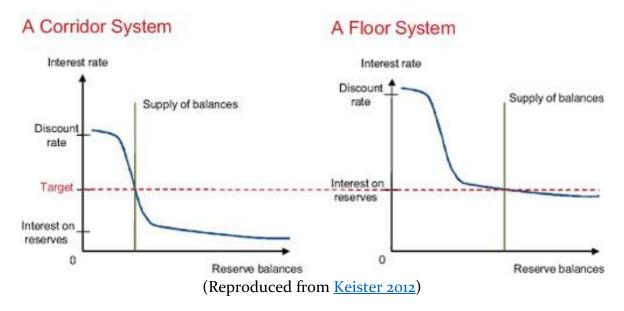


³ Numerous other Fed sources, including the Federal Reserve Board's October 6, 2008 press release announcing its implementation of IOER, affirm Bernanke's understanding,

III. b. From Corridor to Floor

Whether Fed officials realized it at the time or not, their new IOER plan was fundamentally at odds with having the IOER rate serve as the lower-bound of a "corridor" system. In a genuine corridor system, as we've seen, the IOER rate is supposed to be set below the monetary authority's intended policy rate target, and changes in the stock of bank reserves are supposed to keep the rate near that target. In contrast, if IOER is to have the effect of *preventing* additions to the supply of reserves from influencing the fed funds rate, the IOER rate must be set at, if not above, the prevailing fed funds rate.

The Fed's strategy called, in other words, not for a "corridor" system, but for what Marvin Goodfriend (2002) and others have termed a "floor" system. In a floor system the IOER rate itself becomes the central bank's policy rate, and hence its chief instrument of monetary control, replacing management of the stock of bank reserves in that role. The difference between the two arrangements is illustrated in the figure below. In a corridor system, as we've seen, the target fed funds rate is set between, and typically half-way between, the IOER rate and the discount (or primary credit) rate, and open-market operations are employed to keep the effective funds rate close to its target value. In a floor system, in contrast, the Fed sets an above-market IOER rate equal to its desired fed funds rate target, thereby allowing the IOER rate to serve, in Goodfriend's words, as both a "floor under which banks would not lend reserves to each other" and "a ceiling above which banks would not lend to each other." The Fed is therefore able to maintain a desired fed funds rate despite flooding the market with bank reserves.



OIII. c. A Dubious Advantage

Would a floor system save the day by allowing a rapidly-expanding Fed to maintain an above-zero fed funds rate? As I've observed elsewhere,⁴ the logic underpinning the Fed's plan was more than a little tortured. If there is reason to fear the zero lower bound, it's because, once the fed funds rate reaches zero banks, instead of seeking to exchange excess reserves for other assets, will become indifferent between those alternatives. As Marvin Goodfriend (2002, p. 2) explains,

banks will never lend reserves to each other at negative (nominal) interest if reserve deposits are costless to store (carry) at the central bank. The zero bound on the nominal interbank rate is a consequence of the fact that a central bank stores bank reserves for free.

At the zero lower bound, ordinary Fed rate cuts are no longer possible. Those inclined to identify monetary easing with rate cuts see this as "the" problem. But that's taking a superficial view of matters. The real problem is that, at the zero lower bound, the (zero) yield on bank reserves ceases to be lower than the yield on other short-term assets. Consequently, further additions to the total reserve supply—the Fed's ordinary means of stimulating the economy—no longer inspire further bank lending and deposit creation. Instead, the economy becomes mired in a "liquidity trap," with banks sitting on any fresh reserves that come their way. As Congressman Alan Goldsborough famously put it in 1935, in attempting to induce more lending the Fed would find itself "pushing on a string."

How, in that case, could a *positive* IOER rate help? To be sure it can solve the "zero lower bound problem" superficially by establishing a positive fed funds rate floor. But to what end? IOER would then render additions to the stock of bank reserves ineffective as a source of stimulus *before* the fed funds rate reached zero rather than once it did so. Yes, with the help of (positive) IOER, the Fed might set and achieve whatever positive rate target it liked; and it might do so regardless of how many reserves it created. But this "decoupling" of interest rates changes from changes in the scarcity of bank reserves, applauded by Goodfriend, Keister (2012), and Keister, Martin, and McAndrews (2008) as a feature of a floor system, is really a bug: the extra freedom it entails comes at a very great price, to wit: the Fed's inability to use its reserve-creating powers to promote additional bank lending and spending.⁶

⁴ "Monetary Control: Now," Alt-M.

⁵ The expression comes from Claudio Borio and Piti Disyatat (2009). Keister, Martin, and McAndrews (2008) instead refer, approvingly, to a floor system as a device for "Divorcing Money from Monetary Policy." ⁶ These remarks, once again, refer only to the use of a positive IOER rate to maintain an above-zero interest rate floor. A *negative* IOER rate can, in contrast, serve in principle to get around the zero lower bound problem by allowing a central bank to maintain a positive opportunity cost of reserve holding even when short-term market rates fall to zero. It is, to say the least, hardly possible that *either* negative or positive

When driving an automobile, one can get away with only so many combinations of steering-wheel movements on the one hand and the gas pedal pressure on the other. Wouldn't it be nice to be able to have complete freedom to step on the gas, and yet steer whichever way we like? Well, there's a solution: put the transmission in neutral! The hitch of course is that, while one can now steer any way one likes, and stomp on the gas all one likes, one cannot get very far doing either.

An above-market IOER rate can likewise allow the Fed to steer the fed funds rate any way it likes, while stepping on the reserve-creation peddle as hard as it likes, only by putting the usual monetary transmission mechanism in neutral. For the usual zero-lower-bound liquidity trap, it substitutes an above-zero liquidity trap in which monetary policy remains, despite appearances to the contrary, more-or-less equally impotent. The zero lower bound problem is thus avoided, but in a way that may still leave the economy in a depressed state, with little scope for monetary policy stimulus of the old-fashioned sort. It is as if (to offer one last simile), out of concern for would-be jumpers, the designers of a skyscraper decided to construct a broad concrete veranda around their building's second floor, to prevent them from ever hitting the ground!

Just how the Fed proposed to stimulate the economy with its ordinary monetary policy transmission mechanism stuck in neutral, as it were, was a challenging question Fed authorities would eventually have to answer. For the time being, however, stimulating the economy wasn't their concern. Instead, their concern was to *avoid* stimulating the economy unintentionally. For that purpose, IOER, administered according to the requirements of a floor system, would serve the Fed's needs well. Indeed, in retrospect, it was to serve them all too well.

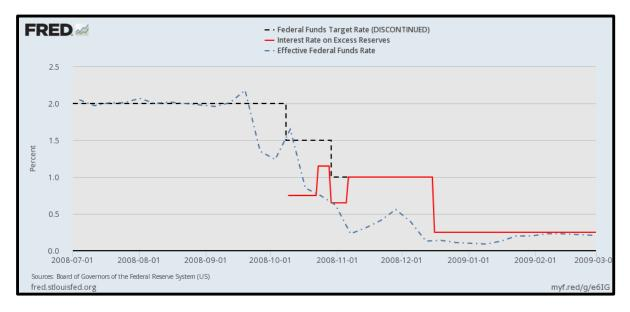
III. d. From Floor to Ceiling

Although the Fed's plans called for a floor rather than a corridor operating system, with the IOER set rate high enough to encourage banks to accumulate excess reserve, the Board of Governors appears to have failed at first to grasp this necessity. Instead, in the same press release announcing its desire to employ IOER to bolster the fed funds rate, it declared its intention to set the IOER rate at a level equal to "the lowest targeted federal funds rate for each reserve maintenance period less 75 basis points."

Just how an IOER rate set 75 basis points below "the lowest targeted federal funds rate" could possibly assist the Fed in achieving its immediate monetary policy goal, and specifically how it could keep the effective fed funds rate from eventually slipping as much as 75 basis points below the Fed's target, the press release didn't explain. Nor could it have, since IOER could only keep the fed funds rate from falling below the Fed's target if the IOER rate was set equal to, or rather (for reasons we'll come to) above, that target.

⁽but not zero!) IOER can serve equally well to get around the zero lower bound problem: if one theory of how IOER does this is correct, the other is, presumably, mistaken.

Partly for this very reason, the effective fed funds rate continued to decline, as can be seen in the next chart.



The Fed's announcement provided, however, that "the formula for the interest rate on excess balances may be adjusted subsequently in light of experience and evolving market conditions." The Fed was, unsurprisingly, quick to take advantage of this clause, which it did by reducing the gap between the IOER rate and its fed funds target, first to 35 basis points, and finally, on November 6, 2008, to zero. However, the gap between the Fed's rate target and the effective fed funds rate had itself continued to grow in the meantime. The end result of the Fed's maneuvers, therefore, was an IOER rate well *above* what banks might actually gain by lending federal funds.

That IOER failed to keep the fed funds rate on target even once the IOER rate was set equal to that target was both inconsistent with the way a floor system was supposed to operate, and a source of considerable disappointment to Fed officials and economists. Blame for it has been placed on the fact that, in addition to banks, various GSEs, including Fannie Mae, Freddy Mac, and the Federal Home Loan Banks, keep deposit balances at the Fed, but aren't eligible for interest on those balances.⁷ The GSE's access to the fed funds market therefore creates an arbitrage opportunity Fed officials didn't anticipate, with GSE's lending fed funds overnight to banks in exchange for a share of the latter's IOER earnings. When the IOER rate was set at 25 basis points, for example, one of the Federal Home Loan Banks might lend funds overnight to a commercial bank for less than 25 basis points, allowing the commercial bank to profit from the spread, while securing for itself a return greater than the zero rate it would earn if it just held on to its Fed balance.

.

⁷ (e.g., Bowman, Gagnon, and Leahy 2010),

Consequently, instead of getting the solid floor system it wanted, the Fed had to settle instead for a "leaky" system. Indeed, because the effective fed funds rate tended to fall below the IOER rate, the latter ended up looking less like a floor than like a ceiling—just the opposite of corridor arrangement. When, in mid-December 2015, the Fed began making use of a new overnight reverse repurchase agreement (ON-RRP) facility to establish what Stephen Williamson (2016) has called a "floor-with-sub-floor" system, with the effective fed funds rate trading within a target "range" defined by the IOER rate (floor), and the ON-RRP (subfloor), the resemblance of the Fed's new system to a corridor system gone topsy-turvy became all the more complete.

IV. Setting the IOER Rate

IV. a. Original Intent: A Below-Market IOER Rate

Having shifted, between 2006 and 2008, from an IOER scheme aimed at ending the implicit taxation of bank reserves and perhaps at establishing a corridor system of monetary control, to one aimed at establishing a floor system, however leaky, the Fed was bending the law. For the new policy marked a radical change, not just from what the authors of the 2006 legislation had envisioned, but from what that legislation provided for in fact.

The pre-crisis opinion had been that IOER should be used cautiously, with the IOER rate set low enough to avoid making reserves seem "more attractive relative to alternative short-term assets." Otherwise, that opinion held, IOER, instead of simplifying monetary policy, would further complicate it (Weiner 1985, p. 30). 8

Such was clearly Federal Reserve Governor Laurence H. Meyer's understanding when, in arguing the case for allowing the Fed pay interest on reserves before the House Banking Committee in 2000, he explained that

If the bill becomes law, the Federal Reserve would likely pay an interest rate on required reserve balances close to the rate on other risk-free money market instruments, such as repurchase agreements. This rate is usually a little less than the interest rate on federal funds transactions, which are uncollateralized overnight loans of reserves in the interbank market (Meyer 2000, p. 10).

What Governor Meyer considered an appropriate proxy for "the general level of short-term interest rates" in 2000 was presumably still appropriate in 2006. Since unsecured overnight rates, such as the federal funds rate and the London Interbank Overnight Rate (LIBOR), entail greater risk than overnight repos, to abide by the intent of the 2006 and 2008 laws, the Fed would have to keep the interest rates paid on reserve balances somewhat *below* these somewhat more risky overnight interbank lending rates.

⁸ See also Robert Laurent and Larry Mole, "Some Neglected Problems in Paying Interest on Reserves," manuscript, FRB Chicago.

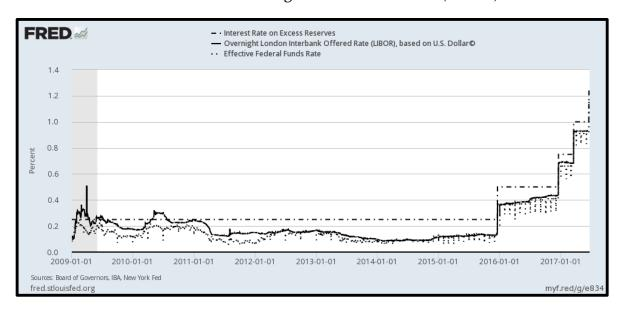
In this way, as one Fed official explained when the 2006 legislation was being considered, banks would have no reason "to significantly shift their financial resources to take advantage of this [the IOER] rate" (Eubanks 2002, p. 11). In particular, banks would continue to keep only such reserve balances as they needed to meet their legal and clearing-balance requirements. The main difference reformers anticipated was that they would no longer bother using sweep accounts to avoid an implicit reserve tax.

The provisions of the 2006 legislation reflected these same considerations. According to Title II of that measure, the Fed might pay interest on depository institutions' reserve balances "at a rate or rates not to exceed the general level of short-term interest rates." The 2008 Financial Services Regulatory Relief Act left this language unaltered.

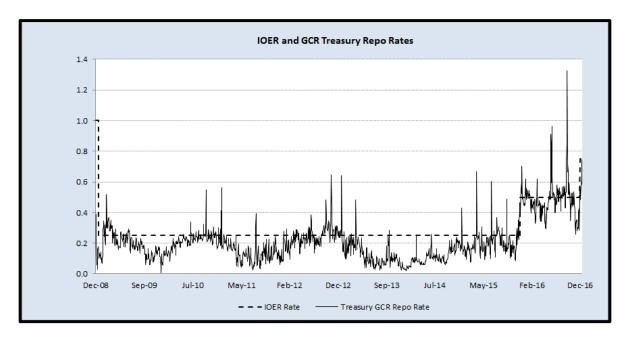
IV.b. Above the Law?

Fed officials therefore found themselves in a quandary. As we've seen, they wanted to be able to resort to IOER three years ahead of schedule precisely for the purpose of making excess reserves "attractive relative to alternative short-term assets." That meant setting the IOER rate *above* the going, but still positive, equilibrium fed funds rate. Indeed, In fact, given the "leakiness" of the Fed's floor system, the IOER rate would have to be set considerably above the Fed's target rate. In practice that also meant keeping the IOER rate above other, comparable market-based short-term interest rates. According to the law, on the other hand, the Fed was only supposed to pay interest on bank reserve balances at a rate "not to exceed the general level of short-term interest rates."

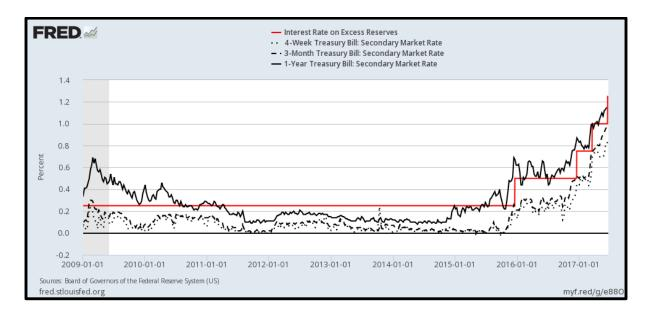
That the Fed did in fact settle on an IOER rate above comparable *market* rates can be seen in the next sequence of charts, the first of which compares its IOER rate to both the effective federal funds and the overnight London interbank (LIBOR) rate:



Because the fed funds and LIBOR rates are rates for unsecured overnight loans, they include a small risk component, while the IOER rate is equivalent to a risk-free overnight rate. For that reason, and as Governor Meyers suggested in his previously-mentioned testimony, the rate implicit in overnight, Treasury-secured repurchase agreements might be a more appropriate market-rate benchmark. That rate has also tended to fall below the IOER rate.



Finally, it's instructive to compare the IOER rate to rates on Treasury bills of various maturities. The latter rates should, for obvious reasons, generally be above equivalent, risk-free overnight rates, according to the securities' term to maturity. Yet, as the next chart shows, rates on both 4-week and 3 month T-bills have also been persistently, and often substantially, below the IOER rate. Indeed, from the spring of 2011 through mid-summer of 2015, even rates on 1-year Treasury bills remained below, and generally well below, the IOER rate:



In short, it's impossible to reconcile the Federal Reserve's setting of its IOER rate with any *reasonable* understanding of the law's stipulation that it is "not to exceed the general level of short-term interest rates."

IV. c. "One of these rates is not like the others..."

In an apparent attempt to legalize the Fed's IOER rate settings after the fact, Fed officials, in drafting the final rules implementing the 2008 statute, as published in the *Federal Register* on June 22, 2015, determined that for that purpose

"short-term interest rates" are rates on obligations with maturities of no more than one year, such as the primary credit rate and rates on term federal funds, term repurchase agreements, commercial paper, term Eurodollar deposits, and other similar instruments.

While most of the listed rates are unobjectionable, even if they fail to include overnight obligations (which are, after all, closer equivalents to reserve balances than term obligations are), the presence of the primary credit rate is a glaring anomaly, for that's the discount rate that the Fed charges sound banks for short term emergency loans. As such it isn't a market rate at all but one set administratively by the Fed's Board of Governors. Moreover, since 2003 the Fed has always set its primary credit rate "above the usual level of short-term market interest rates" (Board of Governors 2017b). Since the Fed began paying interest on reserves it has also deliberately set its primary credit rate above the IOER rate. The Fed has thus found a way by which to claim, with an implicit appeal

⁹ Since the beginning of 2010 the Fed has maintained a fixed spread of 50 basis points between the IOER rate and the primary credit rate by adjusting both rates together.

to Chevron deference, that its IOER rate settings have after all been consistent with the requirements of the 2006 law!¹⁰

That the Fed should thumb its nose thus at the statute granting it the authority to pay interest on reserves would be regrettable enough if its doing so had only benign consequences. Yet that is far from being the case. On the contrary: by bending the law to conform to its plan to make the accumulation of its reserve balances more attractive to banks than other forms of investment, the Fed fundamentally altered the workings of the U.S. monetary system, with grave consequences for the U.S. economy.

V. IOER and Reserve Hoarding

Many observers have assumed that the seemingly modest rate the Fed has paid on banks' excess reserve balances, which has so far never exceeded 125 basis points, and which was a mere 25 basis points from December 2008 until December 2015, has never been high enough to have had any substantial bearing on banks' decision making, and particularly on either the total supply or the allocation of credit.

But as we've seen, these seemingly low IOER rates have not been low *relative to comparable market rates*. For that reason, their influence on banks' behavior has been anything but modest. As Simon Potter, a Federal Reserve Bank of New York Vice President, and head of its Market Group, explains,

The IOER rate is essentially the rate of return earned by a bank on a riskless overnight deposit held at the Fed, thus representing the opportunity cost to a bank of using its funds in an alternative manner, such as making a loan or purchasing a security. In principle, no bank would want to deploy its funds in a way that earned less than what can be earned from its balances maintained at the Fed (Potter 2015).

Thanks to IOER, banks have refrained from acquiring assets bearing a net return below what they might earn simply by retaining Fed reserve balances. Some, indeed, have found it worthwhile to actively acquire Fed balances for the sake of arbitraging the spread between the return on such balances and private-market borrowing costs. Because IOER was implemented for the express purpose of getting banks to accumulate excess reserves, these outcomes should not surprise anyone.

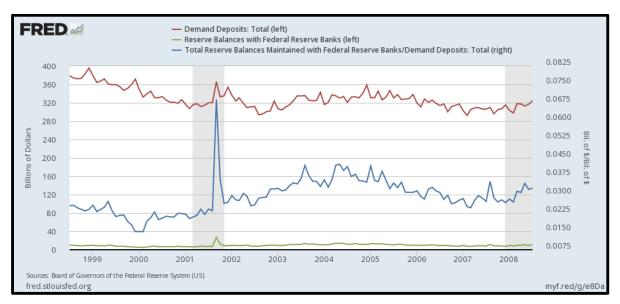
when it comes to interpreting statutes establishing the scope of their own authority!

[&]quot;Chevron deference" is the controversial principle, put into effect by the Supreme Court's 1984 decision in Chevron U.S.A. v. Natural Resources Defense Council, Inc., that courts should defer to government agencies' own interpretations of statutes establishing new agency obligations and powers. In City of Arlington v. F.C.C. (2013) the Court held, furthermore, that government agencies deserve deference even

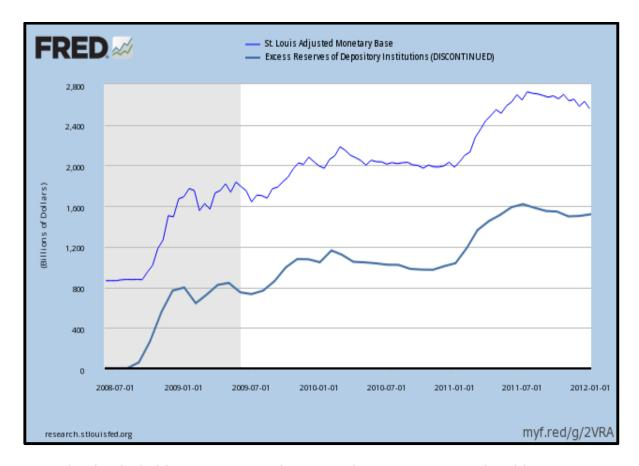
V. a. The Accumulation and Distribution of Excess Reserves

The most obvious consequence of IOER has been unprecedented growth in banks' excess reserves balances, meaning the Fed balances they hold beyond any serving, together with banks' holdings of vault cash, to meet their minimum legal reserve requirements.

In the two decades prior to October 2008, banks generally held between \$1 and \$2 billion in excess reserves, in part for the sake of avoiding shortfalls from their required reserves, but mainly to avoid relatively costly clearing overdrafts. (The few exceptions consisted of short-lived spikes in excess reserves following crises, like that of September 11, 2001, when banks briefly held over \$19 trillion in excess reserves.) Banks' minimum reserve requirements were, in contrast, largely met by their holdings of vault cash. Between them, minimum reserve requirements and banks' demand for excess reserves for settlement purposes determined banks' overall need for reserve balances, together with their desired ratio of such balances to their demand deposits. As the chart below shows, reserve balances normally amounted to between one-fifth and two-fifths of one percent of demand deposits only.



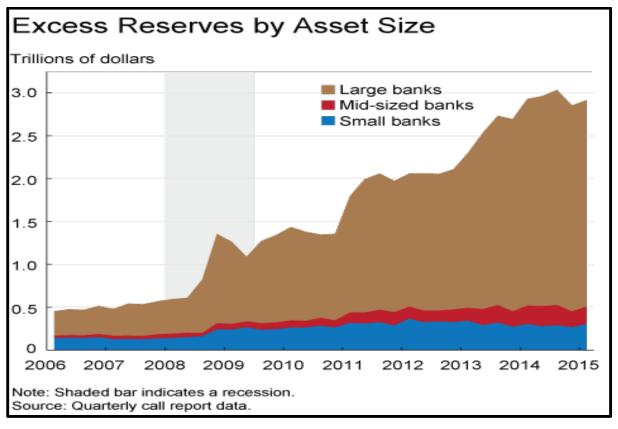
As the next chart shows, after Lehman Brothers' failure, banks' excess reserve holdings began growing in lock-step with growth in the Fed's balance sheet, starting with growth fueled by the Fed's post-Lehman emergency lending, and continuing, after December 2008, with its several rounds of large-scale asset purchases (LSAPs). By August 2014 excess reserves, which had rarely surpassed \$2 billion before the crisis, had risen to almost \$2.7 trillion.

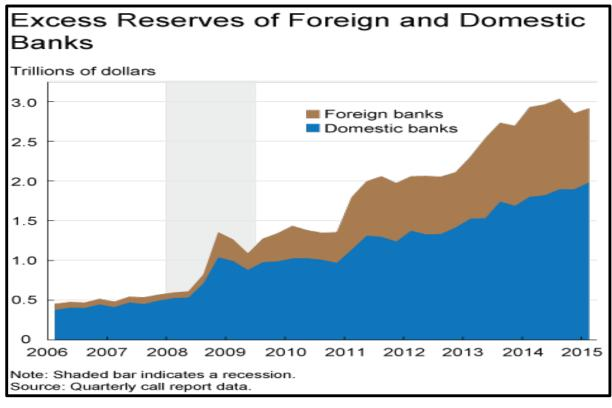


That banks held on to reserves that came their way was a predictable consequence of the Fed's above-market IOER rate. Still, banks didn't all take part equally in the vast reserve buildup. Instead, as the next set of charts shows, a very large share of it went to the very largest U.S. banks or to U.S. branches of foreign banks. As of early 2015, the top 25 U.S. banks, by asset size, held more than half of all outstanding bank reserves, with the top three alone holding 21 percent of the total. Foreign bank branches accounted for most of the rest. The cash assets of small U.S. banks, in contrast, rose only modestly.

_

¹¹ For theories see Dutkowsky and VanHoose (2017) and Ireland (2011). According to the latter's DSGE model, in the absence of positive costs of managing large excess reserve holdings banks receiving interest on reserves at an above-market rate will wish to hold "an unboundedly large stock of reserves." To avoid that outcome the IOER rate must be set slightly *below* the market rate (ibid., pp. 28-9). Bewley (1980) and Sargent and Wallace (1985) were among the first authors to draw attention to the problem of reserve demand indeterminacy in an IOER regime with a return on bank reserves equal to that on non-reserve assets.





That the very largest banks secured such a large share of the total accumulation of excess reserves is partly explained by the fact that those banks include some of the primary dealers that served as the Fed's immediate counterparties in its asset purchases (Craig, Millington, and Zito 2014). Having thus had "first dibs" to new reserves the Fed created, primary dealer banks simply refrained from letting go of reserves they acquired. That practice was, of course, quite contrary to what primary dealers were normally expected to do, and to what they generally did do before the crisis, when the Fed was still relying on its traditional means of monetary control. Indeed, in the early stages of the subprime crisis, Fed officials worried that the collapse of ailing primary dealers would prevent them from serving as reliable conduits through which fresh reserves would make their way from the Fed to the rest of the banking system (e.g., Kohn 2009). Now, paradoxically, IOER was itself serving to close the same conduits, along with much of the rest of the interbank market, but was doing so deliberately as part of the Fed's new monetary control strategy.

As for U.S. branches of foreign-owned banks, because many aren't eligible for deposit insurance, they also aren't subject to FDIC premium assessments based on their total assets, including the reserve balances they hold. For that reason, and also because many of their parent companies enjoy much lower net interest margins than U.S. banks, they've found it especially profitable to acquire fed funds for the sake of arbitraging the difference between the Fed's IOER rate and lower private-market arbitrage rates. In consequence these banks ended up playing a particularly important part in keeping growth in the total quantity of reserve balances from contributing to corresponding growth in overall bank lending.

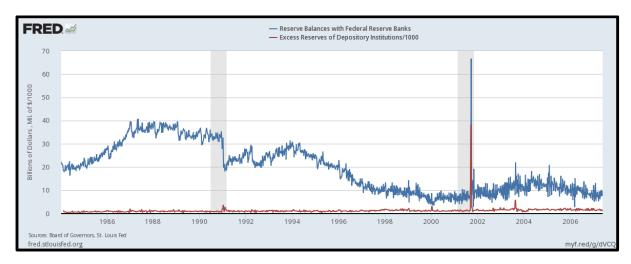
V. b. Excess Reserves and the Fed's Balance Sheet

Some insist that, instead of stemming from the Fed's decision to pay interest on excess reserves, the post-Lehman accumulation of excess bank reserves was an inevitable consequences of the Fed's asset purchases. In an influential *Liberty Street* post, for example, Todd Keister and Gaetona Antinolfi (2012) criticized Alan Blinder (2012) and others for claiming that lowering the IOER rate would encourage banks to lend more and thereby reduce their excess reserve balances:

Because lowering the interest rate paid on reserves wouldn't change the quantity of assets held by the Fed, it must not change the total size of the monetary base either. Moreover, lowering this interest rate to zero (or even slightly below zero) is unlikely to induce banks, firms, or households to start holding large quantities of currency. It follows, therefore, that lowering the interest rate paid on excess reserves will not have any meaningful effect on the quantity of balances banks hold on deposit at the Fed. ... In fact, the total quantity of reserve balances held by banks conveys no information about their lending activities—it simply reflects the Federal Reserve's decisions on how many assets to acquire.

It's of course true, as any money and banking textbook will affirm, that banks cannot alter the total quantity of reserve balances simply by trading them for other assets, as doing so only transfer the balances to other banks. But the question isn't whether a lower IOER rate would reduce total reserves. It's whether a lowered rate can result in a lower quantity of *excess* reserves. The answer to that question is "yes," because, as the same textbooks also explain, as banks trade unwanted reserves for other assets, they also contribute to the growth of total banking system deposits; the fact that unwanted reserves get passed on like so many hot potatoes only makes deposits grow that much more rapidly. The growth of total deposits serves in turn to convert former excess reserves into required reserves, where "required" means required either to meet minimum legal requirements or for banks' clearing needs.

That, at least, is what always happened before the Fed began encouraging banks to cling to excess reserves. For example, as the chart below shows, prior to October 2008, banks routinely disposed of unwanted excess reserves in the manner just described, thereby keeping system excess reserves at trivial levels, and doing so despite additions to the total supply of bank reserves that were, by pre-2008 standards at least, far from trivial.



It follows that, when banks hold a large quantity of *excess* reserves, that fact actually conveys very significant "information about their lending activities." Specifically, it tells us that they have refrained from engaging in such activities to some considerable extent.

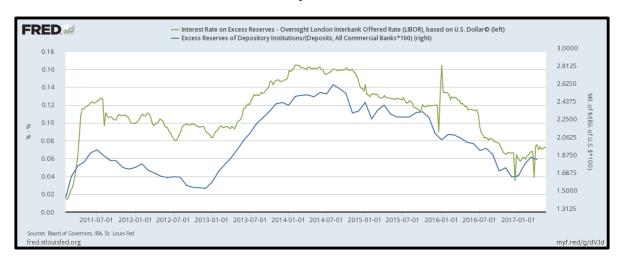
In reply to these criticisms, Mr. Keister has suggested (in personal correspondence) that, IOER or no IOER, the unprecedented scale of the Fed's post-Lehman balance sheet growth would have rendered the traditional means by which banks disposed of unwanted excess reserves inoperable, because banks couldn't possibly achieve the expansion in their total assets and deposit liabilities required to convert so vast an increase in total reserves into an equally vast increase in required reserves. But this counter-argument is also contradicted by relevant historical evidence, consisting of instances of hyperinflation in which central banks expanded their balance sheets on a scale much larger still than that seen in the U.S. since 2008. During the notorious Weimar

hyperinflation, for example, the (proportional) growth in German bank reserves far exceeded that witnessed in the U.S. since Lehman's bankruptcy. Yet, according to Frank D. Graham (1930. p. 68), Germany's banks, far from accumulating excess reserves, increased their lending more than proportionately. "It would appear, Graham writes, that the commercial banks extended loans throughout the period of post-war inflation considerably in excess of a proportionate relationship with the increase in the monetary base. … The increase in deposits issuing from loans was especially marked in 1922 and till stabilization in 1923."

It doesn't follow, of course, that, had it not been for interest on excess reserves, the Fed's post-Lehman asset purchases would have led to hyperinflation. Instead, Fed officials would have not have felt compelled to purchase as many assets as they did; in any event, they would have stopped purchasing assets once confronted with evidence that the inflation rate was in danger of exceeding its target. As it was, by relying on IOER to discourage banks from dispensing with excess reserves, the Fed ended up falling short of, instead of surpassing, its inflation target. That outcome came as a surprise to those accustomed to the workings of the Fed's traditional monetary control framework. But in the context of its new IOER framework, any tendency for the Fed's asset purchases to raise prices would itself have been surprising.

V. c. Reserve Demand and Opportunity Cost

Final proof, should it be needed, of the bearing of IOER on banks' willingness to accumulate excess reserves comes from consideration of how that willingness varied with changes in the relationship between the IOER rate and corresponding market rates. If banks' demand for excess reserves is driven by the yield on such reserves compared to that on other assets, then the banking system excess reserve ratio— the ratio of total excess reserves to total bank deposits— should vary with the difference between the IOER rate and comparable short term market rates, such as the overnight LIBOR rate. As the next chart shows, this has indeed clearly been the case.

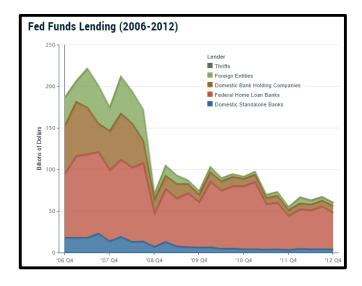


VI. IOER and Interbank Lending

As we've seen, when the Fed began paying interest on bank reserves, its immediate concern was to keep its emergency lending from causing the fed funds rate to drop below 1.5 percent—the target it set when it announced its IOER plan. To repeat Ben Bernanke's words once again, "by setting the interest rate we paid on reserves high enough, we could prevent the federal funds rate from falling too low, no matter how much [emergency] lending we did."¹²

But interest on reserves could not discourage banks from placing *newly-created* reserves into the fed funds market without discouraging them from supplying *any* funds to that market: if a dollar of reserves that landed in a bank's Fed account as a result of the Fed's post-Lehman emergency lending earned more sitting in that account than it could earn if lent to another bank overnight, the same was true of a dollar of reserves held beforehand. Consequently, as the next chart shows, IOER served, not only to keep fresh reserves from lowering the fed funds rate, but to dramatically reduce the total volume of lending on the fed funds market: whereas financial institutions lent over \$200 billion on the fed funds market during the last quarter of 2007, by the end of 2012 that figure has fallen to just \$60 billion (Afonso, Entz, and LeSueur 2013).

As was to be expected, banks and bank holding companies that were eligible for IOER almost completely stopped lending overnight funds. Only the Federal Home Loan banks and other GSEs continued to lend as much as ever, for the sake of securing a share of banks' IOER earnings. The fed funds market thus ceased to function, as it had for decades, as banks' preferred and most reliable source of last-minute liquidity, having instead been transformed into a mere vehicle for bank-to-GSE interest-rate arbitrage.



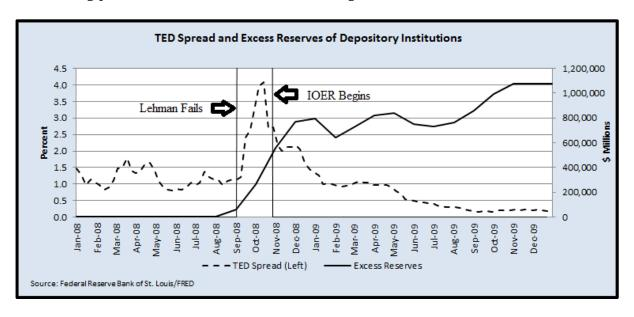
¹² "Interbank activity need not suffer regardless of the size of reserves, as long as the central bank makes sure that there is an opportunity cost to holding reserves, by remunerating them at a rate below the market rate" (Borio and Disyatat 2009, p. 18n29).

21

_

VI. b. IOER vs. Perceived Counterparty Risk

Although some have attributed the decline in fed funds lending to a post-Lehman increase in perceived counterparty risk, that increase is no more capable of explaining the *persistent* decline in interbank lending than it is capable of explaining banks' *persistent* accumulation of excess reserves. While the TED spread—a popular measure of the perceived counterparty risk, equal the difference between the interest rate on short-term interbank lending and the interest rate on Treasury securities—spiked at the time of Lehman failure, it began to decline soon afterwards when the Fed decided to come to AIG's rescue, eventually falling to levels even lower than those that that prevailed before the crisis. Interbank lending, on the other hand, never recovered. The Fed's decision to pay interest on excess reserves therefore appears to have been the fundamental cause of the enduring post-Lehman decline in such lending.



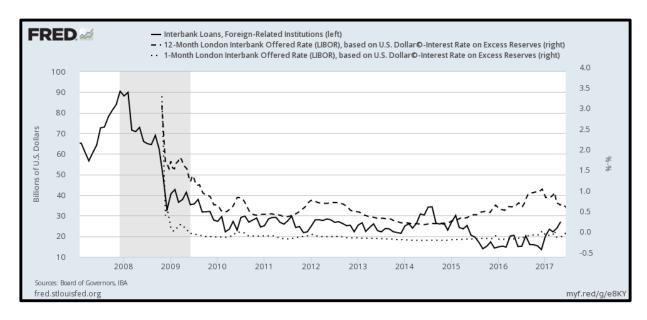
The timing of the substantial rise in banks' excess reserves reinforces the last conclusion. Although banks accumulated excess reserves immediately following Lehman's failure, most of the increase occurred after the Fed began paying interest on reserves. Overall, the evidence suggests that, while an increased fear of counterparty risk accounted for banks' increased excess reserve holdings immediately following Lehman's failure, IOER was responsible for the subsequent more substantial and lasting increase in those holdings.¹³

Finally, the close relationship between the total volume of interbank lending and the opportunity cost of reserves holding, as measured by the difference between the interbank lending rates and the IOER rate, also supports the view that IOER drove the decline in interbank lending. Although the relationship is similar for all banks, it is

-

¹³ Bech et al. (2015) offer interesting insights concerning the combined effects on wholesale lending of the fears raised by Lehman's failure and the Fed's IOER announcement.

clearest for foreign banks which, as we've seen, were especially tempted to accumulate excess reserves. Particularly striking is the almost exact coincidence of the precipitous decline in the opportunity cost of reserves coinciding with the introduction of IOER and an equally precipitous, initial decline in interbank loans.



VI.c. From Lender to Borrower of First Resort

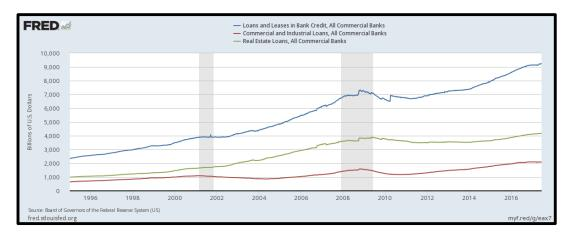
The collapse of interbank lending created a further motive, beyond the return on reserves itself, for banks to accumulate excess reserves, as banks that once routinely relied on overnight unsecured loans to meet their liquidity needs discovered that, owing to the substantial decline in the availability of fed funds, doing so was no longer prudent. Because that decline at first caught many banks by surprise, its immediate effect was a sharp spike, on October 7, 2008, in the fed funds rate, which rose to 2.97 percent, or almost twice the Fed's target at the time. Banks adapted by raising their excess reserve holdings so as to have sufficient precautionary reserves to cover those reserve needs that they had previously met by borrowing federal funds.

As Gara Afonso, Anna Kovner, and Antoinette Schoar (2010, p. 1) point out, until these changes came about, the fed funds market had long served as "the most immediate source of liquidity for regulated banks in the U.S." Consequently any disruption of that market could "lead to inadequate allocation of capital and lack of risk sharing between banks." In extreme cases, they add, it might "even trigger bank runs." By paying IOER at above-market rates, the Fed, which is supposed to serve as a lender of last resort, unwittingly became both a *borrower* of first resort and the agent of destruction of banks' traditional, first-resort source of emergency funds.

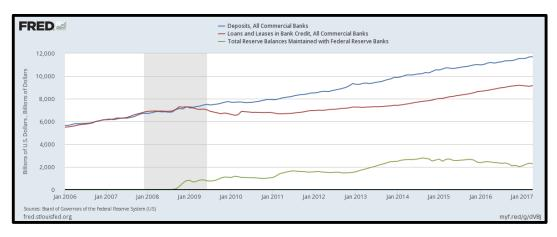
VII. IOER and Retail Bank Lending

VII. a. Lending Before and Since the Crisis

Between the week just before the Fed began paying interest on bank reserves, when it reached its pre-crisis peak, and the third week of March 2009, when it reached its post-crisis nadir, overall U.S. commercial bank lending declined from over \$7.25 trillion to about \$6.5 trillion—a decline of \$1.25 trillion. Although reduced real estate lending accounted for the greatest part of this decline, other kinds of lending, including business lending, also fell sharply.



Although lending has recovered to a considerable extent since the crisis, at least relative to its pre-subprime boom trend, this recovery was painfully slow. Furthermore it masks an enduring and substantial post-crisis decline in the ratio of overall bank lending ("loans and leases") to total bank deposits. Whereas total bank lending tended to match total bank deposits in the years leading to the crisis, since then, and specifically since IOER was introduced, it has declined to about 80 percent of deposits. Over that same period, bank reserves, as a percentage of total bank deposits, have increased from trivial levels to roughly 20 percent of bank deposits. In short, as a matter of simple balance-sheet arithmetic, the rise in banks' holdings of (mainly) excess reserves has gone hand-in-hand with a corresponding decline in bank lending.



VII. b. The Direct Influence of IOER on Bank Lending

But does this correspondence mean that IOER was actually responsible for the decline in retail bank lending as a share of bank deposits? Many insist that IOER rates have been too low, compared to the rates on commercial bank loans, to have had more than a minor influence on bank lending. For example, Ben Bernanke and Donald Kohn (2016) observe that, during the long interval when the IOER rate stood at 25 basis points, "the only potential loans that would have been affected by the Fed's payment of interest [on reserves] are those with risk-adjusted short-term returns between precisely zero and one-quarter percent."

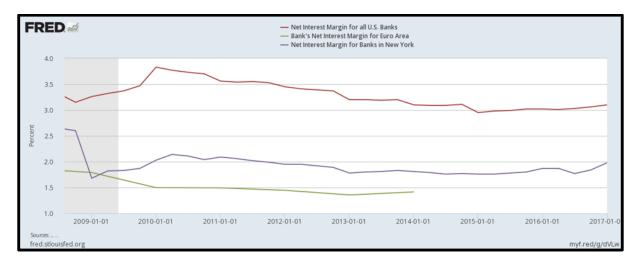
That view is, however, mistaken, on both empirical and theoretical grounds.

First of all, as we've seen, the growth in banks' excess reserve holding was not an inevitable response to growth in the Fed's balance sheet: banks are always materially capable of reducing their excess reserve holdings, collectively as well as individually, either by making loans or by buying securities. It follows that the existence of substantial excess reserve balances is *ipso-facto* proof that the banks that acquired those reserves considered them more desirable than *any* other assets they might have acquired.

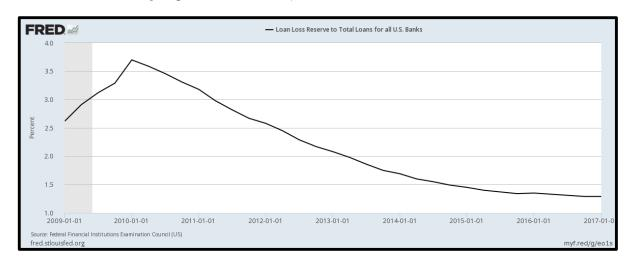
Standard microeconomic theory suggests, furthermore, that in equilibrium all of a banks' various assets should have, not the same marginal return, but the same marginal *net* return. Consequently, in theory at least, for any bank that holds excess reserves, the marginal net return on lending must not be any greater than the marginal return on such reserves. That means in turn that, if the return on reserves goes up, total bank lending must decline enough to once again make the marginal net return on loans the same as the return on reserves. To put this another way, although reduced short-term lending, and interbank lending especially, may be the first and most obvious consequence of an increase in bank reserves' relative yield, the eventual consequences will also include some reduction in longer-term bank lending.

Can this theory account for the apparent decline in leading as a share of deposits? It can, provided one understands, first of all, that not all banks enjoy equally high gross returns on lending. That fact is at least roughly reflected in different banks' net interest margins: the difference between the interest they earn and the interest they pay on bank deposits, expressed as a percentage of bank assets. Because bank deposit rates have themselves been extremely low since the crisis, and are in many cases at zero, banks' net interest margins supply a rough indication of their gross interest returns; and those margins have in fact been considerably lower for the largest U.S. banks, and lower still for foreign banks, than they have been for U.S. commercial banks as a whole. Whereas the net interest margin for all U.S. commercial banks has steadily declined from not quite 4 percent in early 2010 to just over 3 percent in 2017, the margin for banks in New York, which is home to the very largest banks, has been around 2 percent for most of that same period, while that for foreign banks generally has generally been less than 1.5 percent.

And it is, as we've seen, the very large domestic banks, as well as foreign bank branches, that have been holding most of the outstanding excess reserves.

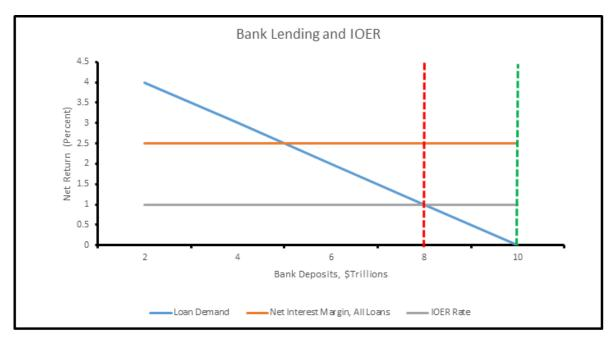


Even 150 basis points is many times 25 basis points. But that's still not the right comparison, because there are substantial non-interest expenses involved in making loans, whereas the only non-interest expense of holding Fed balances consists of FDIC premiums assesses against a bank's total assets—and even that cost does not apply to most foreign bank branches. ECB area bank operating expenses, for example, are equal to about 60 percent of their interest income. And because borrowers sometimes default, and banks must make allowances for such defaults, loan loss provisions further reduce the net return on bank loans (Noizet 2016). As the next chart shows, those provisions reached a peak of 3.7 percent of total bank assets at the beginning of 2010, from which they've gradually fallen to their present level of 1.29 percent. Taking such losses as well as other costs of lending into account, it's no longer at all difficult to understand how a modest IOER rate might have made holding excess reserves seem more lucrative than granting a loan at a considerably higher non-risk-adjusted rate.



Nor is that all. Banks' net interest margins are a measure of the return on their entire loan portfolios. But allowing that the demand schedule for bank loans is downward-sloping, the return on a banks' *marginal* loan is necessarily lower than that on its loan portfolio as a whole; and it's this marginal return, net of both the interest and the non-interest expense associated with the marginal loan, that is supposed, in equilibrium, to be no higher than the bank's net marginal return on other assets, including any excess reserves it holds. Consequently, the mere existence of a positive difference between a banks' net interest margin and the IOER rate, even after allowing for the noninterest cost of loans, is perfectly consistent with the theory that banks' have found it more profitable to accumulated excess reserves than to part with those reserves by lending more.

The diagram below illustrates the last point. In it, the blue line represents the downward-sloping marginal revenue schedule for loans confronting the banking system, while the horizontal grey line represents the IOER rate, here assumed to be 100 basis points. For simplicity, I ignore banks noninterest expenses altogether, while assuming that the Fed adjusts the total stock of reserves so as to keep total bank deposits constant.



In that case, assuming that they have \$10 trillion in deposits at their disposal, the banks will collectively lend \$8 trillion, while maintaining \$2 trillion in excess reserves. But although the net return on the marginal loan is the same as the IOER rate, the banking system net interest margin, represented here by the orange line, will necessarily be higher than the IOER rate. Reducing the IOER rate to zero, on the other hand, encourages banks to lend 100 percent of their deposits, instead of holding any excess reserves. ¹⁴

¹⁴ Alternatively, one can treat the horizontal axis in the diagram as representing real rather than nominal bank deposits, where changes in the IOER rate lead to changes in the deposit multiplier and therefore to proportional changes in both nominal bank deposits and the price level.

VII. c. Excess Reserves and Bank Lending in Japan

Some authorities doubt that IOER accounts for U.S. banks' exceptional demand for excess reserves, and the associated decline in bank lending, because the same phenomena have occurred in other countries, and most notably in Japan, and did so even when banks' reserve balances in those places bore no interest. As Kazua Ogawa (2005, p. 1) observes, "Japanese banks have chronically held excess reserves since the late 90's," with excess reserves tending, as in the U.S. since October 2008, to rise *pari passu* with the Bank of Japan's additions to the total reserve stock.

However, Kazua also observes that Japan is no exception to the rule that "reserve supply does not necessarily automatically create a demand for reserves," and that Japan's banks, no less than U.S. banks, "have their own motives for excess reserves." The motives have, moreover, been more-or-less the same in both cases.

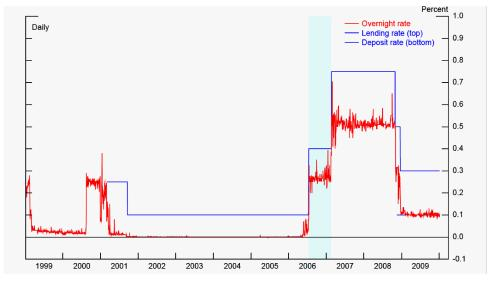
U.S. banks, as we've seen, accumulated excess reserves because the positive return on those reserves was greater than the still-positive return on wholesale as well as some retail loans. Japanese banks, in contrast, began hoarding reserves long before the Bank of Japan began paying interest on reserves a month after the Fed's having done so, in November 2008.

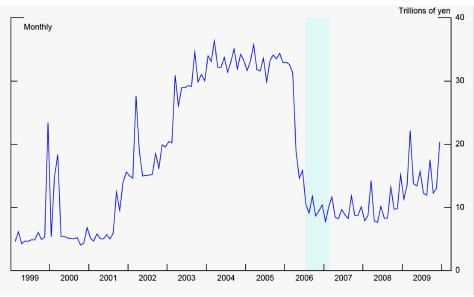
But as the U.S. case itself demonstrates, what matters isn't the *absolute* IOER rate, but how that compares to rates on alternative uses of bank funds. In Japan before November 2008, although the IOER rate was zero, the overnight uncollateralized call rate—Japan's equivalent to the fed funds rate—had itself fallen to zero, making reserves and call loans very close substitutes despite the fact that reserves bore no interest. The fact that Japanese depositors became increasingly leery of bank failures in the 90s finally tipped the scale in favor of reserves, as Japanese banks gained a further incentive to bolster their precautionary balances.

As can be seen in the pair of charts below, reproduced from Bowman, Gagnon, and Leahy (2010, p. 32), so long as the Bank of Japan paid no interest on banks' reserve balances, Japanese banks accumulated excess reserves only after March 2001, when the Bank of Japan, in initiating its Quantitative Easing Program, allowed the call rate itself to fall to zero. When the BOJ ended that program five years later, while also increasing its

Martin, McAndrews, and Skeie (2011) develop a more formal model of "Bank Lending in Times of Large Bank Reserves" from which they draw conclusions similar to those arrived at by less formal means here. In particular, they find that "the key determinant of bank lending is the difference between the return on [bank] loans and the opportunity cost of making a loan," and that "banks lend up to the point where the marginal return on loans equals the return on holding reserves." They also show that, once this point has been reached, further additions to the supply of bank reserves have no effect on bank lending, and, in the presence of balance-sheet size related costs, such as capital requirements and FDIC assessments, may even reduce it. This last point has obvious implications for the likely effectiveness of the Fed's Large-Scale Asset purchase. Andolfatto (2015) using a different model, reaches quite similar conclusions.

lending rate, the call rate again rose above zero, causing Japan's banks to reduce their excess reserve balances. Finally, when, in November 2008, by beginning another round of Quantitative Easing, and reducing its lending rate to 30 basis points, the Bank of Japan brought the call rate back down 10 basis points, while simultaneously beginning to pay banks 10 basis punts on their reserve balances. Consequently, Japanese banks once again began accumulating excess reserves.¹⁵

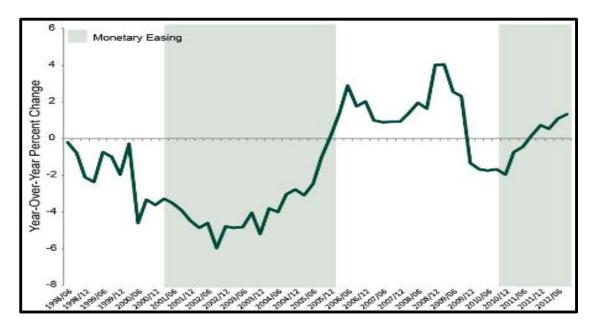




¹⁵ For the purpose of paying interest on banks' reserve balances, the Bank of Japan establishing its Complementary Deposit Facility. Although that facility was originally supposed to expire on March 16, 2009, it has since been made permanent. Interestingly, since banks can only maintain excess reserves as the facility, the BOJ paid interest on excess reserves only, and not on banks' required reserves. Japan's IOER rate remained positive until January 2016, when the Bank of Japan introduced a "three tier" arrangement for Japanese banks' account balances with it, in which one tier pays a positive, one a zero, and one a negative interest rate.

In short, like the Fed after October 2008, the Bank of Japan saw to it, intentionally or not, that Japanese banks' excess reserve balances rose and fell in lockstep with changes in the size of its balance sheet, which they would not have done had it maintained a positive spread between the call rate and the rate it paid on excess reserves. According to Ogawa's estimates, had Japan's call rate been 25 basis points rather than zero after 2000, even with no improvement in Japanese banks' perceived financial health, banks' subsequent demand for excess reserves might have been reduced by as much as 70 percent!

Thanks to the Bank of Japan's strategy, and in agreement with our own understanding that the influence of IOER on bank lending will be greatest where bank net interest margins are lowest, Japan's Quantitative Easing programs, instead of resulting in more lending by Japanese banks, had just the opposite effect, as can be seen in the next chart:



While it doesn't contradict the claim that IOER can be a crucial determinant of banks' willingness to accumulate excess reserves, Japan's experience does cast doubt on the suggestion that a U.S. IOER rate of zero would have sufficed after 2008 to have kept banks there from hoarding excess reserves. Whether it would have depends on whether other U.S. short-term rates, and the effective fed funds rate in particular, would have remained above zero. If not, nothing short of a *negative* IOER rate would have served to preserve a positive opportunity cost of reserve holding. Even so, a zero IOER rate would have supplied less of an inducement for reserve hoarding than a positive one. More importantly, as we shall see, Fed officials themselves were convinced that, had they returned the U.S. IOER rate to zero, the effective fed funds rate, despite falling further, would nevertheless have remained positive.

VII. d. IOER, Liquidity, and Bank Lending

Besides directly reducing bank lending by encouraging banks—and large U.S. banks and U.S. branches of foreign banks especially—to prefer, at the margin, acquiring excess reserves to making bank loans, IOER has also reduced it indirectly, by depriving those (mainly smaller) banks that have not been so inclined to accumulate excess reserves of their traditional means of covering themselves against the risk of short-run reserve shortages that additional lending entails. As the late Ronald McKinnon (2011) observed in a 2011 Wall Street Journal op-ed,

Banks with good retail lending opportunities typically lend by opening credit lines to nonbank customers. But these credit lines are open-ended in the sense that the commercial borrower can choose when—and by how much—he will actually draw on his credit line. This creates uncertainty for the bank in not knowing what its future cash positions will be. An illiquid bank could be in trouble if its customers simultaneously decided to draw down their credit lines.

Ordinarily, McKinnon continued, banks can cover their unexpected reserve shortfalls by borrowing funds from other banks on the interbank market. However, if "large banks with surplus reserves become loath to part with them for a derisory yield," while smaller ones "cannot easily bid for funds at an interest rate significantly above the prevailing interbank rate without inadvertently signaling that they might be in trouble," interbank borrowing ceases to be an attractive alternative to maintaining higher excess reserve cushions, even where the marginal return on reserves is less than that on loans.

The situation McKinnon describes is, of course, precisely the one that has prevailed ever since October 2008.

VII. e. Other Constraints on Bank Lending

To insist that IOER contributed to the post-Lehman decline in bank lending, and especially to the decline in lending as a share of total bank deposits, isn't to deny that other developments also played a part in that decline. Most obviously, a decline in overall loan *demand* was part of the story. But to suggest that it was such a decline *rather than* IOER that mattered, as many in the banking industry seem inclined to do, is to erect a false dichotomy: if banks reduced their loans while increasing their reserves, they did so, not simply because lending became less lucrative, but because it became so *relative to the alternative of reserve hoarding*. Had it not been for IOER, banks would have been far less inclined to prefer reserves to low-yielding loans. IOER and reduced loan demand thus worked together, like the blades of a scissor, to discourage banks from lending.

A shortage of bank *capital* might, on the other hand, have prevented banks from increasing their loans despite the presence of both abundance of excess reserves and

favorable lending opportunities. As Humberto Ennis and Alexander Wolman (2011, p. 276) explain,

As a readily available source of funding, high levels of reserves provide flexibility to a bank that is looking to expand its loan portfolio. However, loans (and risky securities) are associated with higher capital requirements than reserves. A bank that is holding reserves but is facing a binding capital constraint is thus unlikely to engage in a sudden expansion of lending. As with deposits, raising capital quickly can be costly. For this reason, even a bank that holds a high level of excess reserves may not be able to take advantage of new lending (or investment) opportunities have constrained by a shortage of bank capital.

However, in their own study of this possibility, Ennis and Wolman find that, while many banks were indeed capital constrained during the Fed's "first wave of reserve increases," by the last quarter of 2009, bank capital had recovered to the point where, of \$510 billion in reserves held by the biggest 100 banks, \$485 billion were loanable. By the end of 2011, finally, almost all of the reserves held by the same banks were loanable given existing capital requirements. In separate study also looking at larger banks and bank holding companies, Jose Berrospide and Rochelle Edge (2010) likewise found that changes in BHC's capital ratios had only modest effects on loan growth. Instead of worrying about capital, banks and BHCs seemed more concerned about things like loan demand and risk. (Alas, Berrospide and Edge did not consider the possible influence of IOER.)

Nor does capital seem to have significantly constrained lending at the opposite end of the banking spectrum, where banks must usually rely on retained earnings to build capital. According to Jim Wilkinson and Jon Christensson (2011, pp. 43 and 46), who investigate lending by community banks in the Tenth Federal Reserve District between the start of 2001 and the end of 2009, programs established during the crisis for the purpose of placing funds into those banks' capital accounts did so little to boost that lending that it would have been "more effective for policymakers to give money directly to small businesses in the form of grants or loans."

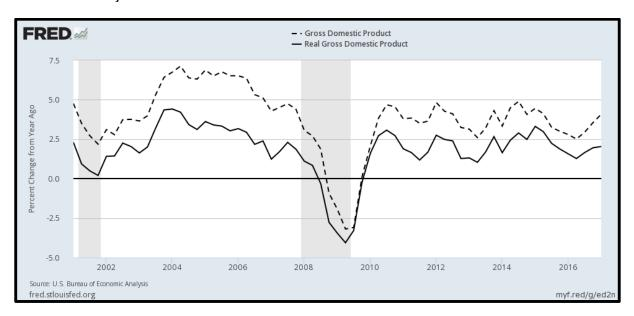
VIII. IOER and Monetary Policy

VIII. a. IOER and Tight Money in 2008-9

Having considered the bearing of IOER on various sorts of bank lending, we're now equipped to consider how it influenced the course of the subprime recession and subsequent recovery. In brief, besides undermining economic productivity by diverting scarce savings from more to less productive uses, IOER contributed to both the recession itself and the slow pace of the subsequent recovery by serving as the instrument by which the Fed—whether wittingly or not—kept money too tight.

Although there were clear signs of trouble in the subprime mortgage market starting in early 2007, the recession to which those troubles eventually led didn't officially began until the December 2007. As is true by definition of any officially-designated recession, that one was heralded by a substantial decline in various measures of overall real economic activity, and particularly in the growth rate of real GDP, that had been going on for several months.

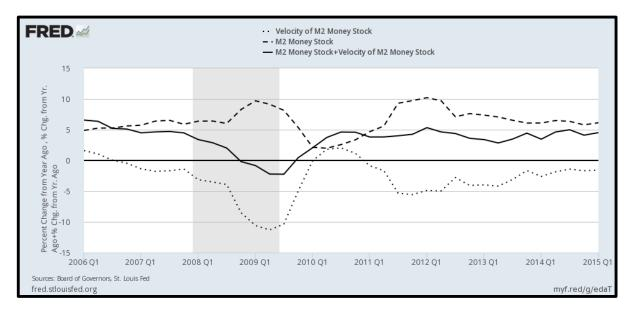
As is typically, though not necessarily, the case, the recession also involved a similar, but even sharper, decline in *nominal* GDP, or total spending on goods and services. From a peak growth rate of over 7 percent during the boom, nominal GDP growth declined gradually to about 4.75 percent in the third quarter of 2007. It then fell precipitously, reaching a low just shy of *minus* 3.2 percent by the second quarter of 2009. And although the growth rate of spending recovered considerably over the next year, since mid 2010 it has never again reached 5 percent, and has often been less than 3 percent. In short, spending has never made up for the ground it lost during the recession's first year.



While the connection between reduced spending and recession isn't inevitable, it's a strong one, for reasons that aren't difficult to grasp. For in order not to be accompanied by some decline in real GDP, a decline in nominal GDP would have to be matched by a proportional decline in prices, as measured by the GDP deflator. To the extent that it isn't, because prices are "rigid" or "sticky" or for any other reason, real GDP must also decline. In practice, a sharp and persistent decline in overall spending is bound to bring a recession.

The volume of spending itself depends on the quantity of money, however one chooses to measure it, and its velocity, which can be understood as an inverse measure of the public's demand for money balances, expressed as a share of their total earnings. As the next chart shows, although the velocity of M2 was growing at the beginning of 2006,

by 2007 it was declining. That decline became increasingly rapid, and especially so after Lehman Brothers failed. By mid-2009, M2 velocity was more than 11 percent lower than it had been a year before. Although the quantity of M2 tended to increase as its velocity declined, the increase fell persistently and increasingly short of what was needed to maintain a steady growth rate of spending, let alone what it would have taken to restore spending to its original trend path. Instead, that growth rate fell steadily until, during the last quarter of 2008, it became negative.



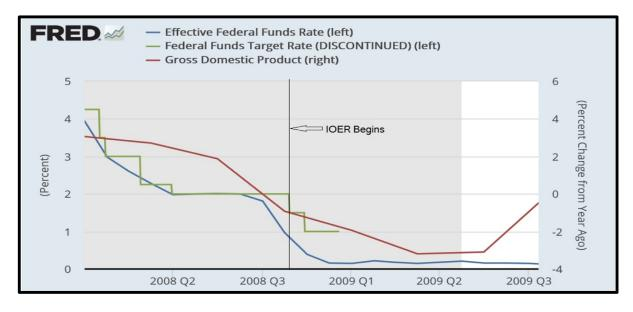
In light of these statistics, it's clear in retrospect that monetary policy had been too tight throughout 2007 and early 2008, and that this overtightening became especially pronounced during the last quarter of 2008 and the first quarters of 2009. Taking a 5 percent spending growth rate to represent the long-run trend, it's equally clear that money remained too tight over the next several years to restore that spending growth rate, let alone make up for the fallen *level* of spending relative to where it would have been had the growth rate of spending never fallen below 5 percent.

The especially severe overtightening that followed Lehman's failure reflected the FOMC's desire to maintain the 2 percent fed funds rate target then still in effect. That target was, according to the committee's reckoning, consistent with meeting the Fed's inflation target, whereas anything lower risked surpassing that target. Finding that its subsequent emergency lending was undermining that chosen target, the Fed responded, as we've seen, by implementing IOER as a means for preventing any further "leakage" of its emergency credits into the fed funds market. IOER thus became the chief instrument by which the Fed aggravated, however inadvertently, the collapse in nominal spending that had already been in progress, making the recession that much more severe. Commenting on the Fed's action not long afterward, blogger David Beckworth (2008) went so far as to compare the Fed's mistake to the one it made in 1936-1937.

Not long ago another blogger, Scott Sumner (2017), having the advantage of hindsight, reached a verdict that was hardly less damning. "The decision to adopt IOR," he writes (meaning, presumably, what we've labelled IOER), "helped to *prevent* the Fed from achieving its policy goals, by making the Great Recession more severe than otherwise":

The world would be a better place today if the Fed had never instituted its policy of IOR in 2008. I really don't see how anyone can seriously dispute this claim. If you want to dispute the claim, what specific way did IOR make the world a better place? When the policy was adopted in 2008, the New York Fed explained it to the public as a contractionary policy. Can anyone seriously argue that the world would be worse off if monetary policy had been *less contractionary* in 2008-12? Why?

Fed officials were in fact aware of the economy's deteriorating state as they prepared to begin paying banks to hold reserves; that deterioration is what convinced them to finally reduce federal funds rate target from 2 percent to 1.5 percent. Yet the Fed still went ahead, the very next day, with its IOER plan. The Fed chose, in other words, to ease monetary policy *symbolically*, while taking steps to prevent the reserves it was creating from actually contributing to a further lowering of the effective funds rate. The FOMC's next and final rate cut under what still appeared to be, but was in fact no longer, its traditional monetary control regime, from 1.5 percent to 1 percent, was likewise largely symbolic, for by then the fed funds market, considered as a market for interbank lending, had more-or-less ceased to function.



Thus far, at least, the Fed's experiment was proceeding according to plan. For despite the economy's ongoing decline, that plan called not for loosening monetary policy but for *avoiding* further loosening, along with the stimulus such loosening might provide, by preventing growth in the Fed's balance sheet from encouraging additional bank

lending. By December 2008, however, the Fed concluded that the economy needed to be stimulated after all. The trouble was that achieving a stimulus in the Fed's new IOER-based regime was only barely possible in theory, and lamentably difficult in practice.

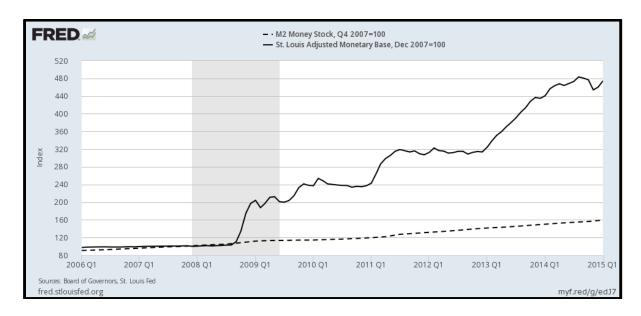
VIII. b. IOER and "Quantitative Easing"

The problem of course was that, so long as the IOER rate remained high relative to other short-term rates, including the going fed funds rate, the Fed's asset purchases, no matter how large, would tend to lead to almost equal growth in banks' excess reserve holdings, and therefore to very little growth in either bank deposits or monetary aggregates. That is, IOER would have the same effect during the Fed's rounds of QE as it had beforehand, when the Fed's balance sheet was expanding, not as part of a deliberate monetary stimulus program, but as the incidental consequence of its emergency lending. If it's indeed true that "insanity is doing the same thing over and over again, but expecting different results," then in expecting extra bank reserves to stimulate the economy after 2009, using the same operating framework they relied upon to *prevent* extra reserves from stimulating the economy following Lehman's collapse, Fed officials were not playing with a full deck.

Small wonder then that, despite an almost 4.5-fold increase in the monetary base between December 2008 and December 2014, bank deposits grew only about 60 percent. Although this outcome took many commentators by surprise—including more than a few who feared that the Fed's asset purchases would lead to high, if not hyper, inflation—it did so only because they hadn't grasped the implications of the Fed's IOER policy, and the new operating framework it established.

_

¹⁶ The Fed's three rounds of Large Scale Asset Purchases have informally come to be known since as QE1, QE2, and QE3. QE1, which ran from December 2008 to June 2010, added \$2.1 trillion, mainly in Mortgage-Backed Securities (MBS), to the Fed's balance sheet. For QE2, which ran from November 2010 until June 2011, the Fed bought \$600-billion worth of Treasury securities. QE3, finally, began in September 2012, and consisted of an open-ended program of securities purchases, starting with \$40 billion in MBS per month, and supplemented, beginning in December 2012, with monthly purchases of another \$45 billion in long-term Treasury securities. In all, between December 2008 and October 2014 the Fed purchased securities worth not quite \$4 trillion, or about 4.5 times its total assets just prior to the crisis.



Fed officials, on the other hand, understood what they were up against. Indeed, they even disliked the expression "Quantitative Easing" because it suggested, misleadingly, that the Fed regarded LSAPs as a means for expanding the quantity of money, and for giving a boost thereby to spending, prices, and employment. Instead, the Fed hoped that its asset purchases might influence the real economy through other channels. In particular, they appealed to the existence of a "portfolio balance" channel, in which changes in nominal quantities, and in bank lending especially, played no essential part. Instead, the Fed's asset purchases were supposed to boost real economic activity by altering relative asset prices. In particular, swapping bank reserves for long-term securities was expected to promote investment by lowering long-term interest rates.

But whether there really is such a thing as a portfolio balance channel is a matter of considerable controversy. Just before he left the Fed Bernanke, when asked how confident he was in QE's effectiveness, famously replied that "The problem with QE is it works in practice, but it doesn't work in theory." Though said in jest, there was more than a little truth in Bernanke's remark—or in the last part of it at any rate. And Bernanke knew it. As a 2015 *Financial Times* article explains, according to theory that prevailed in the years before the crisis, ¹⁷ so long as banks themselves are indifferent between holding new excess reserves and trading them for other asset, as they would be at the zero lower bound in the absence of IOER, and as they are if reserves bear interest at or above the going market rate, the Fed's own asset purchases

should have no effects. All that happens is the central bank swaps one kind of government debt—money—for another kind of government debt, in the form of a long-term Treasury bond. That can only make any difference if investors have a strong preference for one kind of debt over the other.

_

¹⁷In particular, Eggertson and Woodward (2003).

For the portfolio-balance channel to be relevant, it had to be the case, as Bernanke himself explained in his 2012 Jackson Hole speech, that "different classes of financial assets are *not* perfect substitutes in investors' portfolios" (my emphases).

Concerning this theory, Stephen Williamson of the St. Louis Fed supplies what I believe to be the best, albeit very brief, assessment:

Basically, the idea is to think about QE for what it is - financial intermediation by the central bank. If QE is to work, and for the better, the reason has to be that the central bank can do a better job of turning long-maturity assets into short-maturity assets than either the private sector, or the fiscal authority.

So regarded, the theoretical merits of QE—or rather, of LSAPs—doesn't seem especially compelling.

But did QE at least work in practice, as Bernanke claimed it did? In the aforementioned Jackson Hole speech, Bernanke went on to refer to statistical evidence that the Fed's strategy had succeeded. But many other economists find this same evidence far from convincing. Williamson, for example, considers it "pretty sketchy":

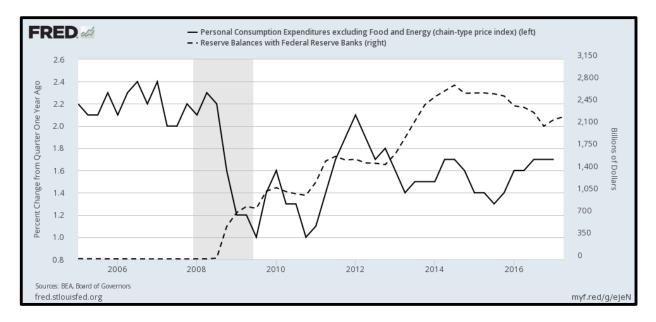
For the most part, the empirical work consists of event studies—isolate an announcement window for a policy change, then look for movements in asset prices in response. There's also some regression evidence, but essentially nothing (as far as I know) in terms of structural econometric work, i.e. work that is explicit about the theory in a way that allows us to quantify the effects.

The positive findings, furthermore, generally concern QE's effects on bond yields only, rather than on more important macroeconomic variables, such as inflation and unemployment. As Mirco Balatti and his coauthors (2016, p. 3) quite properly observe, to conclude that QE was "effective" merely because it altered bond yields is to toy with the usual meaning of monetary policy effectiveness, by conflating a policy's success in influencing an intermediate policy target with its success in achieving ultimate policy goals. According to those authors' own assessment, while QE did indeed lower interest rates, and boost equity prices, it otherwise "struggled to propel the macroeconomy" (ibid, p. 5). Nor is their finding all that surprising. After all, not long before, former vice-chair Donald Kohn had reached a similar conclusion. "I think it's fair to say," Kohn remarked, that "although [LSAPs] were effective to some extent, people—even the Fed—were somewhat disappointed. It's been a slow recovery from a very deep recession." "8

The Fed's post-crisis inability to achieve its desired inflation target offers striking proof of the inadequacy of its new operating system, and especially so since January 2012, when, for the sake of keeping aimed at keeping the public's inflation expectations "firmly

¹⁸ For thorough evaluation of QE see Thornton (2015).

anchored," the Fed announced an explicit inflation target, consisting of a 2 percent annual increase in the Personal Consumption Expenditure (PCE) index (Board of Governors 2012). In making that announcement, the Board of Governors declared that "the inflation rate over the longer run is primarily determined by monetary policy" (ibid.). That was certainly true under the Fed's traditional operating system, as is evident in the pre-crisis behavior of the PCE index, as shown in the chart below. During that time, for better or worse, the Fed had no difficulty maintaining a PCE inflation rate just a little in excess of 2%, which was then, according to many, the Fed's implicit inflation target. In contrast, since it announced its explicit PCE target, with its new stuck-in-neutral operating system in place, the Fed has failed to reach that target in every quarter save that of the announcement itself—and has done so despite adding over one *trillion* dollars to banks' reserve balances!



As the *New York Times* reported recently (Irwin 2017), although "the direct cost of mildly undershooting the Fed's inflation target is low,"

What is worrisome is not the direct damage, but the fact that the Fed has missed its (arbitrary) 2 percent target in the same direction—undershooting—year after year... . That in turn implies that the low-growth, low-inflation, low-interest rate economy since 2008 isn't going anywhere. This would prove especially damaging if the economy ran into some negative shock; a lack of Fed credibility could leave it less able to prevent a recession.

¹⁹ "For better or worse" because maintaining a steady inflation target at a time of rapid productivity growth meant tolerating unusually rapid NGDP growth, which may have contributed to the subprime bubble. See Borio [references to be supplied].

VIII. c. Stimulus without IOER?

The most important question concerning the Fed's approach to post-crisis stimulus is, not whether it was at all successful, but whether another approach might have been better. In particular, what would have happened had the Fed dispensed with IOER while still expanding its balance sheet?

It happens that Fed officials themselves considered this very question as the Fed was deciding, earlier in the summer of 2010, whether to renew the QE1 asset purchases it had tentatively ended that June. As Ben Bernanke reported his Jackson Hole speech that August, having contemplated "reducing the IOER rate to, say, ten basis points or even to zero" as one of several alternatives to having the Fed buy more assets, he and his colleagues concluded that

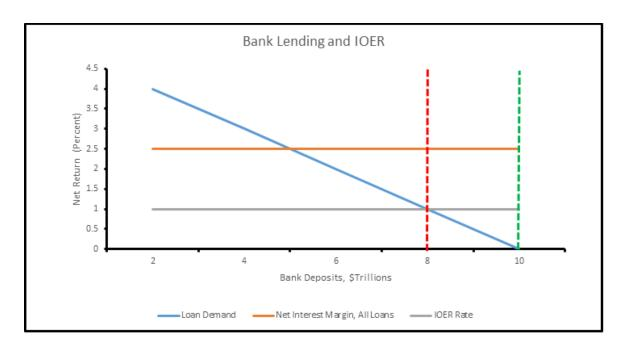
On the margin, a reduction in the IOER rate would provide banks with an incentive to increase their lending to nonfinancial borrowers or to participants in short-term money markets, reducing short-term interest rates further and possibly leading to some expansion in money and credit aggregates. However, under current circumstances, the effect of reducing the IOER rate on financial conditions in isolation would likely be relatively small. The federal funds rate is currently averaging between 15 and 20 basis points and would almost certainly remain positive after the reduction in the IOER rate. Cutting the IOER rate even to zero would be unlikely therefore to reduce the federal funds rate by more than 10 to 15 basis points. The effect on longer-term rates would probably be even less, although that effect would depend in part on the signal that market participants took from the action about the likely future course of policy.

These conclusions are striking for at least two reasons. They imply, first of all, that Bernanke and his colleagues no longer believed, if they ever did, that IOER alone stood in the way of having the fed funds rate decline to zero. No less significantly, by emphasizing the likely interest-rate effects of eliminating IOER rather than the likely "expansion in money and credit aggregates" to which that change would lead, they suggest that those officials regarded a low- or no-IOER alternative as if it were just another way to take advantage of a "portfolio-balance channel," instead of a means for putting the Fed's traditional transmission mechanism back in gear. By thinking this way they could hardly avoid dramatically underestimating the alternative policy's potential benefits.²⁰

To see why, consider again our diagrammatic representation of the influence of IOER on bank lending:

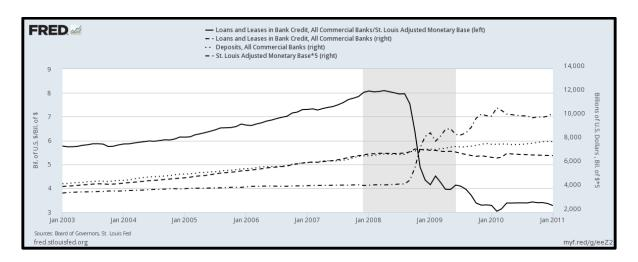
40

²⁰ At least one Federal Reserve Board economist, Joseph Gagnon (2010) thought that the IOER rate should be lowered nonetheless. In a July 2010 blogpost he wrote that "the Fed should lower the interest rate it pays on bank reserves to zero. This is a small step, as the current rate is only 0.25 percent, but there is no reason to pay banks more than the rate paid by the closest substitute, short-term Treasury bills."



The Fed's assessment mainly takes account of the movement along a given, downward-sloping loan demand schedule associated with a decline in the IOER rate. But recall that that movement represents an equilibrium only unassuming that the Fed withdraws reserves from the banking system to an extent equal to the decline in the quantity of reserves demanded following the rate reduction. Otherwise the banks will dispose of those same unwanted reserves by exchanging them for other, interest-yielding assets, and will continue doing so until deposits have grown to the point at which the quantity of reserves demanded is again equal to the quantity supplied. The reserve-deposit multiplier will, in other words, spring back to life. Its revival means that the overall volume of bank lending, instead of merely increasing to the extent implied by a movement down a fixed loan demand schedule, increases much further by virtue of a general increase in nominal magnitudes, which entails a corresponding rightward-shift in the loan demand schedule.

To get some idea of how much even a partial revival of the money multiplier would have mattered, consider that, over the decades prior to Lehman's failure, every dollar of base money supported between 5 and 8 times as many dollars of bank lending, the higher figure having been reached just before the crash. In contrast, by June 2010, mainly thanks to IOER, the ratio had fallen to 3.38. Consequently, even assuming, very conservatively, a post-Lehman base-money-to-loans multiplier of 5, the elimination of interest payments on reserves in the summer of 2010 would, other things equal, have raised the equilibrium value of bank lending by more than \$3.2 trillion.



Besides underestimating the extent to which ending IOER might boost bank lending, Bernanke and his colleagues worried that it

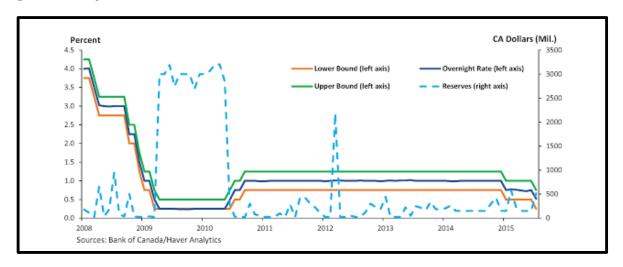
could lead short-term money markets such as the federal funds market to become much less liquid, as near-zero returns might induce many participants and market-makers to exit. In normal times the Fed relies heavily on a well-functioning federal funds market to implement monetary policy, so we would want to be careful not to do permanent damage to that market.

Here the Fed's reasoning was not only incorrect, but disingenuous. If anything prevented the fed funds market from functioning as it had "in normal times," above-market IOER was it! Although it's true that reducing the IOER rate to zero would have eliminated the arbitrage opportunity that was responsible for most of the fed funds lending that occurred while IOER was still in effect, as banks disposed of excess reserves they no longer wished to hold, bringing their holdings back to minimal levels, "normal" interbank lending would resume. In other words, what Fed officials were weighing as potential "damage" to the fed funds market was but a stage in the restoration of that market's robust health.

VIII. e. Canada's Counterexample

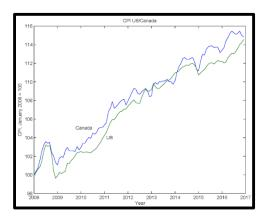
At the time of the crisis the Bank of Canada operated a symmetrical corridor system, in which the Bank of Canada's lending rate ("Bank rate") served as the channel's upper bound, while the "deposit rate" it paid on banks' overnight balances—the counterpart of the Fed's IOER rate—served as its lower bound. Until April 21, 2009, these upper and lower bounds were respectively set at 25 basis points above, and 25 points below, the Bank's chosen overnight lending rate target. The Bank's IOER rate was therefore a below-market rate, by design as well as in fact. As Canadian banks weren't subject to any minimum reserve requirements, this arrangement encouraged them to keep their overnight reserves at a bare minimum, typically equal to about C \$25 million.


Between April 21, 2009 and June 1, 2010, in response to Canada's worsening recession, the Bank of Canada switched briefly to a floor system, by setting both its target and its deposit rate at 25 basis points, and thereby making makes indifferent between holding overnight balances and lending them. At the same time, it provided banks with an additional C \$3 billion in excess reserves, which they duly kept at the Bank's standing deposit facility.



Had Fed officials been right in thinking that continued reserve creation, coupled with above-market IOER, was a more reliable means for stimulating economic activity than dispensing with banks' extraordinary demand for reserves would have been, the Bank of Canada's chosen response to the crisis, with its meager and temporary boost to banks' excess reserve holdings, must surely have been far less effective than the massive and sustained increase in U.S. banks' excess reserve holdings overseen by the Fed. Yet, as the figures below, reproduced from Stephen Williamson's blog, show, if anything the opposite was true: Canadian real GDP and the Canadian price level both recovered somewhat *more* rapidly than their U.S. counterparts from their spring 2009 nadirs. "As an econometrician once told me," Williamson wryly observes in commenting on them,

if I can't see it, it's probably not there. Sure, since Canada is small and is highly integrated with the US economically, Fed policy will matter for Canadian economic performance. But, if QE were so important, the fact that the US did it and Canada did not should make some observable difference for relative performance.



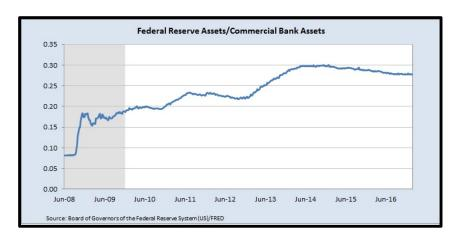


IX. IOER and Credit Allocation

IX. a. Central banking versus Commercial Banking

As we've seen, although the total quantity of Fed reserve balances is mainly a function of the size of the Fed's balance sheet, the quantity of *excess* reserves banks hold ultimately depends on banks' *demand* for such reserves, as influenced by their yield relative to other assets.

By using IOER to encourage banks to hold more excess reserves, the Fed has dramatically altered its own role in the intermediation of scarce savings. Thanks to IOER, bank reserves, which until the recent crisis made up a only a fraction of a percent of total bank deposits, are now equal to a fifth of those deposits. Bank lending to businesses, farmers and consumers has, on the other hand, gone from roughly matching total bank deposits to being equal to only four-fifths of those deposits. The Fed has thus made itself responsible, not merely for regulating the nominal scale of deposit-based financial intermediation in the U.S. economy, but for actually disposing of a substantial share of the public's savings. As the chart below shows, relative to the assets held by the entire U.S. commercial banking system, the Fed's holdings are now four times what they were before the crisis.



Were the Fed itself just another commercial bank, or a particularly well-managed commercial bank, it might be expected to employ the public's savings at least as efficiently as commercial banks themselves might, by directing them to uses offering relatively high risk-adjusted returns. But the Fed is not a commercial but a central bank. As such it was never intended to act as an efficient financial intermediary, whether by directly competing with commercial banks or by having them serve as mere agents to it, they do to the extent that they keep substantial excess reserve balances instead of other interest-earning assets. Unlike commercial banks a central bank's purpose is to secure macroeconomic stability and to otherwise attend to the interests of the public at large, rather than to those of its nominal owners.

The Fed's unique responsibilities have as their counterpart unique operating principles that differ greatly from those appropriate to commercial banks, including guidelines concerning both the sort of assets it should invest in, and the extent of its overall involvement in credit allocation. A relatively recent statement of these guidelines can be found in a 2002 Federal Reserve System Study Group report on "Alternative Instruments for System Operations." Among other things the report states that as a public entity the Fed should "manage its portfolio to be adequately compensated for risks" while also maintaining "sufficient liquidity in its portfolio to conduct potentially large actions on short notice."

Until 1966 these principles were met by limiting the Fed's open-market purchases to "Treasuries only," meaning short-term Treasury securities. However in that year Congress amended the Federal Reserve Act to temporarily allow the Fed to purchase any fully-guaranteed agency securities, and in 1968 that change was made permanent (Haltom and Sharp 2014).

The Fed was also supposed to "structure its portfolio and undertake its activities so as to minimize their effect on relative asset values and credit allocation within the private sector." This last rule, the same report continues,

is consistent with well-supported doctrines in the economics literature: In general, market price mechanisms allocate resources most effectively when undistorted by government actions, and market-directed resource allocation fosters long-run economic growth. The truth of these doctrines also has been borne out by much hard experience, both domestic and international, with varying levels of governmental intervention in the market process.

²¹ Ideally, this would mean high *risk-adjusted* returns. That implicit and explicit guarantees encourage at least some actual commercial banks to engage in excessively risky lending is of course an all-too-notorious fact.

According to the FOMC's original 1968 guidelines concerning them, even the Fed's agency security purchases were "not designed to support individual sectors of the market or to channel funds into issues of particular agencies."²³

IX. b. IOER and Financial Repression

Because the Fed's own portfolio choices are limited, and especially because it doesn't extend credit to nonfinancial firms or individuals, it can't be expected to employ savings as efficiently or productively as commercial banks can. For that reason it is only reasonable that it should be expected to intrude as little as possible on "market-directed resource allocation" and, specifically, that it should avoid having banks hold unnecessarily large balances with it. Indeed, those central banks that do otherwise are generally condemned for engaging in what economists call "financial repression," meaning practices that "prevent the financial intermediaries of an economy from functioning at their full capacity," thereby interfering with the efficient allocation and impairing economic growth (Ito 2009).²⁴

Yet, as we've seen, by paying IOER at above-market rates while generating trillions of dollars in additional reserve balances, the Fed has curtailed "market-directed resource allocation" by a corresponding amount. Instead of being market-directed, the resources represented by commercial banks' excess reserve balances have instead been directed by the Fed towards those entities whose securities it purchased during several rounds of Quantitative Easing.

Some may wonder whether paying banks to accumulate excess reserves really has the same, oppressive effects as imposing high reserve requirements might. If holding reserves pays more than other uses of funds, then isn't it also efficient for banks to hold reserves instead of acquiring other assets? The answer is that it would be efficient only if the Fed's relatively high IOER rates reflected its own capacity to employ funds more

While high minimum reserve requirements and the use of relatively high IOER rates to induce banks to accumulate excess reserves both alter the direction of credit allocation, high reserve requirements also tend to enhance governments' seigniorage revenues, while high IOER rates may not serve that purpose.

²³According to Renee Haltom and Robert Sharp (2014, pp. 6-7), during the December 2008 FOMC meeting held after QE1 had been announced, then Richmond Fed President Jeffrey Lacker observed that that plan appeared inconsistent with the guidelines in question, and particularly with the Fed's press release stating that the purchases were intended "to reduce the cost and increase the availability of credit for the purchases of houses, which in turn should support housing markets and foster improved conditions in financial markets more generally." In January 2009, when the FOMC voted to suspend the guidelines indefinitely, Lacker alone dissented (Appelbaum 2013).

²⁴ According to Ito (2009, p. 430), common examples of financially repressive policies include "interest rate ceilings, liquidity ratio requirements, high bank reserve requirements, capital controls, restrictions on market entry into the financial sector, credit ceilings or restrictions on directions of credit allocation, and government ownership or domination of banks."

productively than private-market lenders. But the Fed's ability to pay above-market IOER rates is due, not to its being an unusually efficient intermediary, but to the seigniorage it earns on its non-interest-bearing notes and on non-interest-bearing balances kept with it, which it can use to cross-subsidize bank reserves. Furthermore, because the Fed doesn't practice mark-to-market accounting, it doesn't have to provide for unrealized portfolio losses. Consequently, it is able to finance relatively high IOER rates in part by assuming greater risks, including the substantial duration risk it took on by acquiring long-term Treasury and mortgage-backed securities.

Finally, to gain a more complete appreciation of the similar real consequences of above-market IOER and high mandatory reserve requirements, suppose, first, that instead of paying banks to hoard reserves the Fed achieved a similarly high reserve ratio by imposing a continuously-enforced 20-percent reserve requirement against all commercial bank deposits. Taken alone that step would lead to a severe contraction in nominal bank lending and bank deposits and, ultimately, to a corresponding decline in the price level. In the resulting equilibrium, the Fed's *real* asset holdings would have grown, in both absolute terms and relative to commercial bank assets, to roughly the same extent as has happened in fact, though in a manner that would leave no doubt concerning the "repression" involved, consisting of a reallocation of savings from commercial banks to the Fed, and from commercial bank lending to bolstering the markets for Fed-favored securities.

Next suppose that, instead of tolerating deflation, the Fed accompanied its new 20 percent reserve requirement with a plan to expand its balance sheet just enough to allow banks to meet the new requirement without having to shrink their own balance sheets. Although the new plan would avoid major changes in nominal magnitudes apart from a substantial increase in nominal bank reserves, it would, according to standard quantity-theory reasoning, result in the same long-run *real* outcomes. That is, it would lead to a new steady-state that was just as financially repressive as the one to which the deflationary alternative led.

The Fed's actual IOER policy is essentially the same as this last alternative, the sole difference being its use of subsidized IOER payments instead of high mandatory reserve requirements to dramatically boost banks' demand for reserves.

IX. c. IOER and the Productivity Slowdown

One of the most disconcerting features of the post-crisis recovery has been the "great productivity slowdown" that has accompanied it (Kravis 2017). Since the start of the recession in late 2007, labor productivity has grown at an average annual rate of just 1.1 percent—far below the 2.3 percent average growth rate between 1947 and 2007. Many reasons have been offered for the slowdown, including a deficient supply of bank credit. As one recent IMF study put it, "the combination of pre-existing firm-level financial

fragilities and tightening credit conditions made an important contribution to the post-crisis productivity slowdown" (Duval, Hong, and Timmer 2017). Such findings are not all that surprising in light of the understanding that many central banks, and the Fed especially, have embraced novel monetary policy frameworks that are highly financially repressive, and also in light of the vast theoretical and empirical literature linking such financially-repressive policies to economic underdevelopment. As Robert Barro (2016) has observed regarding the U.S. case, "The dramatic rise in high-powered money was good for the Fed's profits (most of which went to the U.S. Treasury). However, none of this was likely to contribute to productivity growth."

IX. d. Digression on Narrow Banking

While I've portrayed above-market IOER, and the very high bank reserve ratios it has led to, as financially repressive, some proponents of "narrow banking" (e.g., Kay 2009, pp. 51ff) might well regard them favorably, as a step toward their ideal. According to that ideal, instead of using deposits, and insured retail deposits especially, to fund *any* bank lending, banks ought to back such deposits entirely with "genuinely safe liquid assets" (ibid., p. 58), consisting mainly, if not solely, of government securities. To the extent that a deposit-taking bank took part in retail lending, it would have to fund such lending with its own capital or by borrowing on wholesale markets. In more aggressive narrow banking proposals, narrow banks would be altogether prohibited from engaging in retail lending, which would instead become the exclusively prerogative of separate, non-deposit-taking firms (Bossone 2002, p. 8).

Although this isn't the place for anything like a thorough-going assessment of narrow banking proposals, some remarks concerning the apparent inconsistency of such proposals with lesson drawn from writings pointing to the financially repressive effects of policies favoring high bank reserve ratios appears to be in order.

How to account for these radically different perspectives? The basic answer is that, while students of financial repression take for granted the existence of a synergistic relation between deposit taking on one hand and lending on the other, proponents of narrow banking instead view the marriage of these two activities as an undesirable and unnecessary consequence of government deposit guarantees. As John Kay (2009, p. 53) puts it, "In a free market, narrow banking would have emerged spontaneously and immediately... The outcome of market forces has been suppressed, and the natural outcome of market forces—narrow banking - should be imposed by regulation."

Having written extensively on the history of banking, and especially on episodes of more-or-less unregulated banking, I can say with considerable confidence, and with all due respect to Mr. Kay and like-minded proponents of narrow banking, that there isn't a shred of truth in his assertion. While government deposit guarantees, whether explicit or implicit, are a relatively recent innovation, the marriage of deposit taking and lending is

²⁵ See, in particular, Roubini and Sala-i-Martin (1992), De Gregorio and Guidotti (1995), and Levine (1997).

48

as old as banking itself. Institutions resembling narrow banks have, in contrast, taken shape in the past only with the help of government interventions aimed at suppressing "broader" rivals.26

What's more, deposit-taking and loan-making have long been married for very good reasons, so that forcing them to separate would in fact be quite costly, just as the financial repression literature suggests. As Biagio Bossone (2002, p. 14) explains in his excellent critical assessment of narrow banking proposals,

the benefits of banking cannot be fully appreciated if either the asset or the liability side of the bank balance sheet is considered in isolation. A synergistic benefit results when banks use their stable deposit base to finance timeconsuming production technologies that yield goods and services (Bossone p. 14).

Retail lending and deposit taking are therefore more efficiently supplied jointly than as the separate products of separate institutions. This is especially obvious when bank loans take the form of "lines of credit" granted to borrowers, that is, of deposit balances they may draw upon at any time, with interest assessed only on withdrawn sums.²⁷ Narrow banking, by ending this efficient joint production, would increase the cost and reduce the extent of private sector lending (Bossone 2002, pp. 15-16.)

X. IOER and Monetary Policy Normalization

X. a. The Fed's Plan

Ever since the Fed began its large-scale asset purchases, Fed officials have been promising that, once recovery from the crisis was complete, they would begin a process of monetary policy "normalization." In particular, they promised to eventually reduce the size of the Fed's balance sheet, though they only announced a specific plan for doing so relatively recently. According to that plan, and as seen in the figure below, the Fed plans to shed \$1.5 trillion assets between now and 2022, bringing its balance sheet to \$3 trillion, or to about 15 percent of projected 2022 GDP (Federal Reserve Board of Governors 2017a).

But while "normalization" has always been understood to involve restoring the Fed's balance sheet to something closer to its pre-crisis size, in another, more important respect, the Fed's understanding of the term has changed over time. Whereas at first the Fed was also inclined to get around at last to establishing a "corridor" system of monetary control, it now appears inclined to keep its post-crisis "leaky floor" system in place.

²⁶ See, inter alia, Selgin and White (1987), Selgin (2011), and Selgin (2012).

²⁷ The practice of granting lines of credit itself dates back to the early 18th century, when the Royal Bank of Scotland introduced what became known in Scotland as the "cash credit" system.

Somewhere along the way, in other words, the Fed quietly deemed its current monetary control mechanism the "new normal."

Thus in February 2010, when he first testified before Congress on what was then still referred to as the Fed's "exit strategy," Ben Bernanke told Congress that the Fed "anticipates that it will eventually return to an operating framework with much lower reserve balances than at present and with the federal funds rate as the operating target for policy" (Bernanke 2010). In a footnote to his published remarks, Bernanke made it clear that he had a corridor system in mind:

The authority to pay interest on reserves is likely to be an important component of the future operating framework for monetary policy. For example, one approach is for the Federal Reserve to bracket its target for the federal funds rate with the discount rate above and the interest rate on excess reserves below. Under this so-called corridor system, the ability of banks to borrow at the discount rate would tend to limit upward spikes in the federal funds rate, and the ability of banks to earn interest at the excess reserves rate would tend to contain downward movements (ibid, ng).

Although Bernanke adds, in the same note, that "other approaches are also possible, and that the Fed "has ample time to consider the best long-run framework for policy implementation," the Fed was evidently inclined to return to an arrangement differing only modestly from its pre-crisis system. Apart from being reasonably consistent with a literal understanding of the "normalization," that plan would have realized, as a floor system could not, Bernanke's hope that the Fed would eventually settle on an operating framework that would not "impose costs and distortions on the banking system."

That Fed officials have since become keen on sticking with a floor-type monetary control arrangement, based on an above-market IOER rate, is evident both from their plan to establish a long-run balance sheet roughly three times as large, relative to GDP, as its pre-crisis counterpart, and also from several of Janet Yellen's July 2017 remarks to the press. Although Yellen claimed then that the Fed still had plenty of time left to decide on its eventual operating framework, she went on to "point out" that

our current system is working well, and has some important advantages. In particular, it's simple and efficient to operate, does not require active management of the supply of reserves, and most importantly, provides good control over the federal funds rate and effective transmission of changes in the federal funds rate to broader money market rates. And because our current system is likely compatible with the much smaller quantity of reserves, our plan for gradually reducing our balance sheet does not constrain the committee's future options for how to implement monetary policy.

Yellen observed, furthermore, that "changing the target *range* for the federal funds rate" would remain the Fed's "primary means of adjusting the stance of monetary policy" and that the Fed did not intend to treat the Fed's balance sheet as "an active tool for monetary policy in *normal* times" (my emphasis). Taking that last remark to rule out, not just Quantitative Easing, but ordinary open-market operations, as means for influencing the fed funds rate, Yellen's statement implies that the Fed now intends to stick to the present system.

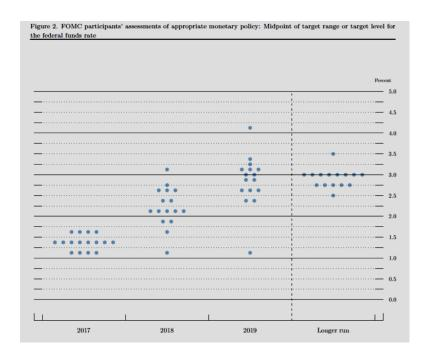
And why shouldn't it? First, because, despite what Yellen says, the current arrangement has never worked well. True, it has succeeded in keeping the effective fed funds rate within the Fed's "target range." But in a system in which fed funds activity is almost all devoted to arbitraging the difference between the upper and lower limits of that range, such success is nugatory. The Fed's new framework has also succeeded in the sense that changes in the IOER rate have led to like changes in other short term rates. But as has been noted, these achievements refer to the Fed's intermediate policy objectives only, rather than to its ultimate policy goals. Assessed in light of those ultimate goals, and particularly in light of the Fed's ongoing failure to achieve its stated inflation target, the Fed's new operating framework can only be judged a failure.

Second, and just as importantly, so long as the current operating framework remains in effect, the Fed may not be able to shrink its balance sheet to any great extent without falling even further short of its announced inflation target.

X. b. A Recipe for Failure

The Fed's plan for balance-sheet reduction is unlikely to succeed because it calls for both a gradual reduction in the nominal quantity of bank reserves and the maintenance, if not the strengthening, of banks' extraordinary *appetite* for such reserves.

Regarding the last point, most Fed officials take for granted a long-run "normal" fed funds rate level of about 3 percent, reflecting an assumed normal real rate—"r-star," in Fedspeak—of one percent, plus the Fed's 2 percent inflation target. Having the effective fed funds rate approach 3 percent is therefore also part of their normalization strategy. To judge by FOMC members' most recent projections, as shown in the chart below, that goal, or something close, will be reached within the next several years, which is to say, while the Fed is also in the process of shrinking its balance sheet.



Under the present, floor-type regime, however, raising the effective fed funds rate *means* raising the IOER rate. "During normalization," the Board's plan states, "the Federal Reserve intends to move the federal funds rate into the target range set by the FOMC primarily by adjusting the interest rate it pays on excess reserve balances." Allowing for the "leakiness" of the IOER rate floor, the IOER will actually have to be raised to a level somewhat above 3 percent, and perhaps not far from twice its present setting. The trouble is that, even allowing that the Fed's long-run estimate of r-star is correct, and that *either* raising IOER to above 3 percent *or* shrinking the Fed's balance sheet according to a predetermined schedule would not result in monetary overtightening, combining the two is very likely to have just that consequence.²⁸

A rudimentary but still informative way of understanding this last conclusion involves an exercise in textbook macroeconomics and, more specifically, an appeal to the

²⁸ In fact there is considerable disagreement, even within the Fed, concerning the likelihood that r-star (the equilibrium real federal funds rate) will return to one percent within the next several years. For example, in their recent San Francisco Fed study Jens Christensen and Glenn Rudebusch (2017b) use Treasury Inflation-Protected Securities (TIPS) prices to arrive at what they consider to be especially reliable r-star estimates and projections. They conclude that as of December 2016 r-star stood close to zero, and that it "is more likely than not to remain near its current low for the foreseeable future" (ibid, p. 27). Elsewhere the same authors (Christensen and Rudebusch 2017a) observe that "For policymakers and researchers, the equilibrium interest rate provides a neutral benchmark to calibrate the stance of monetary policy: Monetary policy is expansionary if the short-term real interest rate lies below the equilibrium rate and contractionary if it lies above. Therefore, determining a good estimate of the equilibrium real rate has been at the center of recent policy debates."

On increasing IOER rates as a means of monetary tightening see David Bowman, Etienne Gagnon, and Mike Leahy (2010). Among other things these authors note, citing the Norges Bank's experience, that according to theory, "the scale of balances outstanding need not damp the effectiveness of tightening using the interest rate on reserves as a policy tool."

quantity theory of money and the related idea of monetary neutrality. According to the quantity theory, holding the real demand for various goods and assets constant, a one-time change in the nominal quantity of money should lead to a proportional change in prices and related nominal variables, but no change in real equilibrium quantity of any good or asset. According to this understanding, holding banks' real demand for excess reserves unchanged, a halving of the size of the Fed's balance sheet, and in the nominal stock of bank reserves, should eventually result in a halving of the price level, which will leave banks with the same real quantity of excess reserves they started with. The banking system reserve ratio and base-money multiplier should also be unchanged.²⁹

As the Fed has already been struggling to achieve its inflation target, the most likely consequence of its choosing to proceed with its balance-sheet reduction plan will be a still more serious shortfall of the inflation rate from its target. Yellen's July press statement makes it clear that such an outcome could cause the Fed to reconsider its plan. The FOMC, she said, was

prepared to resume reinvestments if a material deterioration in the economic outlook were to warrant a sizable reduction in the federal funds rate. More generally, the committee would be prepared to use its full range of tools, including altering the size and composition of its balance sheet, if future economic conditions were to warrant a more accommodative monetary policy, than can be achieved solely by reducing the federal funds rate.

Because it may well take a "sizeable" reduction in the IOER rate (and accompanying reduction in the fed funds rate target) to keep the Fed's planned Fed's net asset sales from causing disinflation, Yellen's statement amounts to a warning that, should the economic situation deteriorate, the Fed's balance-sheet reduction plan might come to a screeching halt.

X. c. A Plea for Genuine Normalization

For all the reasons just described, the Fed's present "normalization" plan is unlikely to result in any substantial change from the status quo. First and most worrisomely, it will leave the current floor-type monetary control framework in place. Second, because it is likely to result in disinflation, the plan could well be abandoned

David Andolfatto informs me that, for IOER at least equal to the rate of return on Treasury securities the quantity-theory result holds in his own particular formal representation (Andolfatto 2015) of monetary policy since 2008, under the condition that banks do not consider excess reserves and the securities that the Fed plans to dispose of to be perfect substitutes. Since excess reserves are uniquely free of duration risk, the latter assumption almost certainly holds in practice.

before the Fed has shrunk substantially. Indeed, if the Fed sticks to its planned IOER rate increases, it could end up buying assets yet again to combat that disinflation.

Yet a genuine normalization of monetary policy, including both a substantial reduction of the Fed's balance sheet and the substitution of a "corridor" system for the present leaky floor arrangement, is possible; and it needn't involve any unwanted disinflation. To achieve it, the Fed must do two things. First and most crucially, it must plan, not to raise, but to *lower* the IOER rate, relative to market rates if not absolutely, enough to eventually make holding excess reserves less attractive to banks than disposing of them through either wholesale or retail lending. Second, the Fed must reduce the size of its balance sheet, and thereby reduce the outstanding supply of reserve balances, enough to offset the decline in banks' demand for excess reserve balances that will take place as the difference between the IOER rate and other short-term rates declines, and especially as it becomes negative.

As the IOER rate moves from being an above-market "leaky floor" rate to becoming a below-market "corridor" rate, the volumes of both ordinary bank lending and bank lending and borrowing on the fed funds market will increase. Eventually, instead of being a mere conduit for bank-nonbank interest rate arbitrage, the fed funds market will resume again its role as a "first resort" source of borrowed bank liquidity; and the fed funds rate will once again become sensitive to modest changes to the available quantity of bank reserves. The Fed can then return to its pre-crisis practice of setting a single-valued fed funds rate target, to be reached by means of open-market security purchases and sales. The only difference between the new arrangement and the Fed's actual, pre-crisis system will be that in the new one, the IOER rate will serve as an above-zero fed funds rate lower bound, as well as a means for compensating banks for holding required reserves and clearing balances. IOER will, in other words, serve only the purposes it was meant to serve when the 2006 Financial Services Regulatory Relief Act was passed, instead of serving purposes far removed from what those responsible for that legislation had intended.

Though genuine normalization of monetary policy is achievable, that doesn't mean it will be easy. On the contrary: the transition back to normal will pose difficult challenges. During it, for example, the effective fed funds rate will cease for a time to be a reliable indicator of the stance of monetary policy. The possibility is one Ben Bernanke addressed when he outlined the Fed's original "exit" strategy back in February 2010. To allow for it, he said, the Fed might temporarily switch to

communicating the stance of policy in terms of another operating target, such as an alternative short-term interest rate. In particular, it is possible that the Federal Reserve could for a time use the interest rate paid on reserves, in combination with targets for reserve quantities, as a guide to its policy stance, while simultaneously monitoring a range of market rates.

Nor will it be an easy matter for the Fed to coordinate its net asset sales with reductions in its IOER rate so as to avoid either inflation or deflation. "If the amount of sales ordered by the FOMC was too small," Larry Wall (2017) observes, "the resulting excessive stimulation would likely result in higher inflation. If the amount of sales was too large, the resulting excessive tightness could cause the economy to go into a recession." Wall is, of course, entirely correct. However, the problem he describes is to some degree common to any plan that calls for adjustments to the size of the Fed's balance sheet, including the current one. One difference is that, unlike the plan proposed here, the Fed's present plan does not even acknowledge the need to coordinate its planned balance sheet changes with offsetting IOER rate settings!

Another difference, however, does make the plan proposed here especially challenging. Unlike the Fed's plan, it involves a regime switch, consisting of a move from a floor system to a corridor system, which will occur as the IOER rate ceases to be an above-market rate and instead becomes a slightly below-market one. The change might well involve a revival of wholesale bank lending too sudden to be offset by Fed asset sales without upsetting the markets for those assets. Fortunately the Fed has a ready-made solution to this problem, in the shape of the Term Deposit Facility it established in early 2017 "to facilitate the conduct of monetary policy by providing a tool that may be used to manage the aggregate quantity of reserve balances held by depository institutions" (Central Bank Central 2017). The term deposit auctions undertaken by that facility serve, like Fed asset sales, to drain reserves from the banking system for the term of the auctioned deposits, but do so without disrupting asset markets. The Fed can therefore use such auctions to maintain monetary control as it passes from a floor to a corridor regime, without having to depart from a gradual balance-sheet reduction schedule.

In any case, the Fed shouldn't be allowed to treat the difficulty of switching from the present monetary policy framework to a corridor system as an excuse for perpetuating the former. As I've tried to show in some detail, the existing monetary control framework is both extremely unreliable and extremely inefficient. It also involves substantial departures from long-established principles of central banking and from the intent of the 2006 law granting the Fed the right to pay interest on bank reserves. In short, whether the Fed wishes to abandon the current system or not, Congress should compel it to do so, and to thereby conform again to the spirit, as well as to the letter, of the statutes that govern it.

References

- Afonso, Gara, Alex Entz, and Eric LeSueur. 2013. "Who's Lending in the Fed Funds Market?" Federal Reserve Bank of New York *Liberty Street Economics*, December 2.
- Afonso, Gara, Anna Kovner, and Antoinette Schoar. 2010. "Stressed, Not Frozen: The Fed Funds Market in the Financial Crisis." National Bureau of Economic Research Working Paper No. 15806, March: 2-56.
- Appelbaum, Binyamin. 2013. "A Bold Dissenter at the Fed, Hoping His Doubts Are Wrong." *The New York Times*, January 8.
- Balatti, Mirco, Chris Brooks, Michael T. Clements, and Konstantina Kappou. 2016. "Did Quantitative Easing Only Inflate Stock prices? Macroeconomic Evidence from the US and UK." Unpublished ms, September.
- Ball, Laurence, Joseph Gagnon, Patrick Honohan, and Signe Krogstrup. 2016. "What Else Can Central Banks Do?" Geneva Reports on the World Economy No. 18.
- Bank of Canada. 2010. "Bank of Canada Increases Overnight Rate Target to ½ Per Cent and Re-establishes Normal Functioning of the Overnight Market." Press release, June 1.
- Barro, Robert J. 2016. "The Job-Filled Non-Recovery." Unpublished ms, Harvard University, September.
- Bech, Morten L, Carl T. Bergstrom, Martin Rosvall, and Rodney J.Garratt. 2014. "Mapping Changes in the Overnight Money Market." *Physica A* 424: 44-51.
- Beckworth, David. 2008. "Repeating the Fed's Policy Mistake of 1936-1937." *Macro Musings Blog*, October 29.
- Bernanke, Ben. 2010. "The Economic Outlook and Monetary Policy." Speech at the Federal Reserve Bank of Kansas City Jackson Hole Symposium, August.

 2015. *The Courage to Act* (New York: W.W. Norton).
- Bernanke, Ben, and Donald Kohn. 2016. "The Fed's Interest Payments to Banks." Ben Bernanke's blog, Brookings, February 16.
- Berrospide, Jose and Rochelle Edge. 2010. "The Effects of Bank Capital on Lending: What Do We Know, and What Does It Mean?" Federal Reserve Board of Governors Finance and Economics Discussion Series Paper No. 44: 1-48.
- Bewley, Truman. 1980. "The Optimum Quantity of Money." In John Kareken and Neil Wallace, eds., *Models of Monetary Economics* (Minneapolis, Minnesota: Federal Reserve Bank of Minneapolis), pp.
- Blinder, Alan. 2012. "How Bernanke Can Get Banks Lending Again." Wall Street Journal, July 22.
- Borio, Claudio and Piti Disyatat. 2009. "Unconventional Monetary Policies: An Appraisal." BIS Working Paper No. 292.
- Bossone, Biagio. 2002. "Should Banks be 'Narrowed': An Evaluation of a Plan to Reduce Financial Instability." Levy Institute *Economics Brief* No. 69.
- Bowman, David, Etienne Gagnon, and Mike Leahy. 2010. "Interest on Excess Reserves as a Monetary Policy Instrument: The Experience of Foreign Central Banks." Federal Reserve Board of Governors International Finance Discussion Paper No. 996: 1-47.
- Bowman, David, Fang Cai, Sally Davies, and Steven Kamin. 2011. "Quantitative Easing and

- Bank Lending: Evidence from Japan." Federal Reserve Board of Governors International Finance Discussion Paper No. 1018: 1-31.
- Central Bank Central. 2017. "Term Deposit Facility Overview."
- Christensen, Jens H.E., and Glenn D. Rudebusch. 2017a. "New Evidence for a Lower New Normal in Interest Rates." Federal Reserve Bank of San Francisco *Economic Letter* 2017-17, June 19.
- ______. 2017b. "A New Normal for Interest Rates? Evidence from Inflation-Indexed Debt." Federal Reserve Bank of San Francisco Working Paper 2017-07. May.
- Craig, Ben, Sara Millington, and John Zito. 2014. "Who is Holding All the Excess Reserves?" Federal Reserve Bank of Cleveland *Economic Trends* Report.
- De Gregorio, Jose, and Pablo E. Guidotti. 1995. "Financial Development and Economic Growth." *World Development 23* (3) (March): 433-48.
- Dutkowsky, D. H., and David D. VanHoose. 2017. "Interest on Reserves, Regime Shifts, and Bank Behavior. *Journal of Economics and Business*, 91, 1-15.
- Duval, Romain, Gee Hee Hong, and Yannick Timmer. 2017. "Financial Frictions and the Great Productivity Slowdown." IMF Working Paper WP/17/21, May.
- Eggertson, Gauti and Michael Woodford. 2003. "The Zero Bound on Interest Rates and Optimal Monetary Policy." Brookings Papers on Economic Activity No. 1: 139-233.
- Ennis, Huberto and Alexander Wolman. 2011. "Large Excess Reserves in the United States: A View from the Cross-Section of Banks." *International Journal of Central Banking* 11 (1): 251-289.
- Eubanks, Walter. 2002. "Proposals to Allow Federal Reserve Banks to Pay Interest on Reserve Balances: The Issues behind the Legislation." *Congressional Research Service Report-RL*30874: 1-14.
- Federal Reserve Board of Governors. 2008. "Press Release: Implementation of Interest on Excess Reserves." October.
- _____. 2017a. "Policy Normalization."
 - https://www.federalreserve.gov/monetarypolicy/policy-normalization.htm ______. 2017b. "Policy Tools: The Discount Rate."
 - https://www.federalreserve.gov/monetarypolicy/discountrate.htm
- Gagnon, Joseph E. 2011. "Time for a Monetary Boost." *The Blog* (HuffPost), July 21.
 _______. 2016. "Quantitative Easing: An Underappreciated Success." Peterson Institute for International Economics Policy Brief 16-4.
- Goodfriend, Marvin. 2002. "Interest on Reserves and Monetary Policy." Federal Reserve Bank of New York *Economic Policy Review* 8 (1): 77–84.
- Goodfriend, Marvin and Monica Hargraves. 1983. "A Historical Assessment of the Rationales and Functions of Reserve Requirements." Federal Reserve Bank of Richmond *Economic Review* No. 69: 3-21.
- Graham, Frank. 1930. *Exchange, Prices, and Production in Hyperinflation: Germany 1920-1923.* (Princeton: Princeton University Press).
- Haltom, Renee, and Robert Sharp. 2014. "The First Time the Fed Bought GSE Debt." Federal Reserve Bank of Richmond *Economic Brief*, April.
- Hamilton, James. 2017. "How the Federal Reserve Controls Interest Rates." *Econbrowser* (blog), March.

- Hamilton, James and Cynthia Wu. 2012. "The Effectiveness of Alternative Monetary Policy Tools in a Zero Lower Bound Environment," *Journal of Money, Credit, and Banking,* Vol. 44, No. 1: 3-45.
- Harding, Robin. 2014. "US Quantitative Measures Worked in Defiance of Theory." *Financial Times*, October.
- Higgins, Bryon. 1977. "Interest Payments on Demand Deposits: Historical Evolution and the Current Controversy." Federal Reserve Bank of Kansas City *Economic Review* July-August: 1-11
- Ireland, Peter. 2012. "The Macroeconomic Effects of Interest on Reserves." National Bureau of Economic Research Working Paper No. 18409, September: 1-49.
- Irwin, Neil. 2017. "Janet Yellen and the Case of the Missing Inflation." *The New York Times*, June 14.
- Ito, Hiro. 2009. "Financial Repression." *The Princeton Encyclopedia of the World Economy*, v. 1. Princeton: Princeton University Press, pp. 430-33.
- Kahn, George A. 2010. "Monetary Policy under a Corridor Operating Framework." Federal Reserve Bank of Kansas City *Economic Review*, Fourth Quarter: 5-34.
- Kay, John. 2009. "Narrow Banking: The Reform of Banking Regulation." Unpublished ms, September 15.
- Keister, Todd. 2012. "Corridors and Floors in Monetary Policy." Federal Reserve Bank of New York *Liberty Street Economics*, April 4.
- Keister, Todd and Gaetano Antinolfi. 2012. "Interest on Excess Reserves and Cash 'Parked' at the Fed." Federal Reserve Bank of New York *Liberty Street Economics*.
- Keister, Todd, Antoine Martin, and James McAndrews. 2012. "Divorcing Money from Monetary Policy." Federal Reserve Bank of New York *Economic Policy Review* (September): 41-56.
- Kohn, Donald. 2005. "Regulatory Relief," Testimony before the House Subcommittee on Financial Institutions and Consumer Credit, Committee on Financial Services, U.S. House of Representatives.
- _____. 2009. "Policy Challenges for the Federal Reserve." Speech at the Kellogg School of Management, Northwestern University, Evanston, Illinois, November 16.
- Kravis, Marie-Josée. 2017. "The Great Productivity Slowdown." *The Wall Street Journal*, May 4.
- Levine, Ross. 1997. "Financial Development and Economic Growth: Views and Agenda." *Journal of Economic Literature* 35 (2) (June): 688-726.
- McAndrews, James, David Skeie, and Antoine Martin. 2011. "Bank Lending in Times of Large Bank Reserves," Federal Reserve Bank of New York Staff Report No. 497: 1-29.
- McKinnon, Ronald. 2011. "The Return of Stagflation." *The Wall Street Journal*, May 24. Meyer, Laurence. 2000. "Payment of Interest on Reserves and Fed Surplus." Testimony Before the Committee on Banking and Financial Services, U.S. House of Representatives, May.
- Noizet, Julien. 2016. "Misunderstanding the Net Interest Margin." *Alt-M*, June 1. Ogawa, Kazuo. 2005. "Why Commercial Banks Held Excess Reserves: The Japanese

- Experience of the Late '90s." Unpublished ms, Institute of Social and Economic Research, Osaka University, December.
- Potter, Simon. 2015. "Money Markets and Monetary Policy Normalization." Speech at the Money Marketeers of New York University.
- Roubini, Nouriel, and Xavier Sala-i-Martin. 1992. "Financial Repression and Economic Growth." *Journal of Development Economics* 39: 5-30.
- Rudebusch, Glenn D. 2011. "The Fed's Interest Rate Risk." Federal Reserve Bank of San Francisco *Economic Letter*, April 11.
- Sargent, Thomas, and Neil Wallace. 1985. "Interest on Reserves." *Journal of Monetary Economics* 13: 259-90.
- Selgin, George. 2011. "The State and 100 Percent Reserve Banking." *Alt-M*, May 31.
 _______. 2012. "Those Dishonest Goldsmiths." *Financial History Review 19* (3) (December): 269-88.
- ______. 2016. "New York's Bank: The National Monetary Commission and the Founding of the Fed." Cato Institute *Policy Analysis* No. 793, June 2016.
 ______. 2017. "A Monetary Policy Primer, Part 9: Monetary Control, Now." *Alt-M*, January.
- _____. 2017. "How Our 'Big Fat Fed' Put on Trillions and Why It Needs to Lose Them Now." CNBC, April.
- Selgin, George, and Lawrence H. White. 1987. "The Evolution of a Free Banking System." *Economic Inquiry* 25 (3) (July): 439–57.
- Sumner, Scott. 2017. "Time to Abolish Interest on Reserves." *Money Illusion* (Blog), March. Thornton, Daniel. 2015. "Requiem for QE." Cato Institute *Policy Analysis* No. 783, November 2015.
- Wall, Larry. 2017. "Interest on Reserves." *Notes from the Vault*, Federal Reserve Bank of Atlanta, February.
- Weiner, Stuart. 1985. "Payment of Interest on Reserves." Federal Reserve Bank of Kansas City *Economic Review* January: 16-31.
- Wilkinson, Jim and Jon Christensson. 2011. "Can the Supply of Small Business Loans be Increased?" Federal Reserve Bank of Kansas City *Economic Review* April: 35-57.
- Williamson, Stephen. 2016. "Interest Rate Control Is More Complicated Than You Thought." *The Regional Economist*, Federal Reserve Bank of St. Louis, April.
- Williamson, Stephen. 2017. "Balance Sheet Blues." New Monetarist Economics (Blog), February.